

Fund Information

Sector	IA Mixed Investment 40-85% Shares
Asset Class	Mixed Asset
Launch Date	20-Dec-2004
Fund Size	£163.4m / \$207.5m (17-May-2024)
Fund Manager	Frank Atkins
	Mark Shields

How does FE fundinfo rate this fund?

FE fundinfo Crown Rating	
AFI	NO
Risk Score	62

Investment Details

Initial Charge	0.00%
Annual Charges	0.50%
Note to charges	n/a
Minimum Initial Investment	£ 1,000
Minimum Additional Investment	£ 1,000
Dividend Policy	Jun 01, Dec 01 (Final)

Prices

Unit Type	ACC
Mid	297.50(GBX)
Price Date	17 May 2024
Yield	1.59

Codes

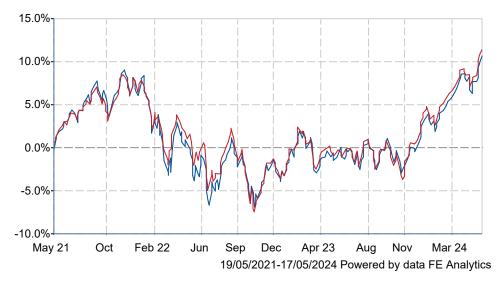
WT09
B054QF3
GB00B054QF32

SVS Brooks Macdonald Blueprint Balanced A Acc

What is the Fund's objective?

The Sub-Fund aims to provide a combination of capital growth and income over the long term (at least five years).

Cumulative Performance

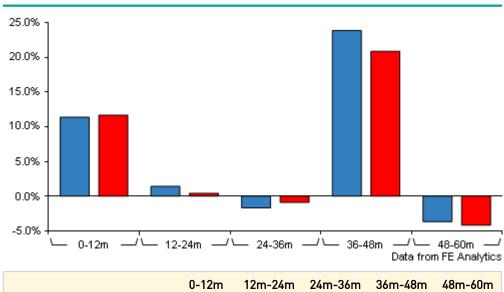


	3m	6m	1yr	3yrs	5yrs
SVS Brooks Macdonald Blueprint Balanced A Acc	+5.5	+10.8	+11.4	+11.0	+32.4
IA Mixed Investment 40-85% Shares	+5.2	+10.6	+11.7	+11.1	+28.7
Rank within sector	85 / 218	102/218	122 / 213	101 / 196	66 / 169
Quartile	2	2	3	3	2



SVS Brooks Macdonald Blueprint Balanced A Acc

Discrete Performance



Contact Details

Address	Brooks Macdonald, 1 Marsden Street, Manchester, M2 1HW
Telephone numbers	020 7499 6424 (Main Number)
Website	www.bm-am.com
Email	info@bm-am.com

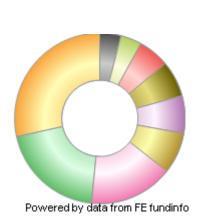
				Data from	n FE Analytics
	0-12m	12m-24m	24m-36m	36m-48m	48m-60m
SVS Brooks Macdonald Blueprint Balanced A Acc	+11.4	+1.4	-1.7	+23.9	-3.7
IA Mixed Investment 40-85% Shares	+11.7	+0.4	-0.9	+20.9	-4.2
Rank within sector	122 / 213	75 / 207	121/196	55 / 182	83 / 169
Quartile	3	2	3	2	2

All prices in Pence Sterling (GBX) unless otherwise specified. Price total return performance figures are calculated on a bid price to bid price basis (mid to mid for OEICs) with net income (dividends) reinvested. Performance figures are shown in Pound Sterling (GBP).



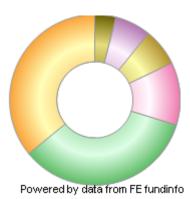
Asset Allocation (31 Jan 2024)

Rank	Asset Classes	%
1	International Equities	28.44
2	UK Equities	19.99
3	UK Fixed Interest	15.90
4	Hedge Funds & Alternatives	7.82
5	North American Equities	7.14
6	Cash	6.77
7	International Fixed Interest	5.88
8	Structured Return	4.04
9	European Equities	4.02



Regional Breakdown (31 Jan 2024)

Rank	Regions	%
1	UK Fixed Interest	35.89
2	Japan/Far East/Emerging Market Equities	34.32
3	Structured Return	11.86
4	North American Equities	7.14
5	Cash	6.77
6	European Equities	4.02



Top Holdings (30 Apr 2024)

Rank	Largest Holdings	%
1	ROYAL LONDON SHORT DURATION GILTS FDZ INC	6.04
2	JOHCM UK EQUITY INCOME M DISTRIBUTING	5.41
3	VANGD.FTSE U K ALL SH ID UNT.TR INST + GBP ACC	5.28
4	DODGE&COX WORLDWIDE FDS PLC U S STOCK GBP ACC	4.13
5	CT UK EQUITY INCOME L INC GBP	4.08
6	FIDELITY INDEX US P ACC	4.06
7	LEGAL & GENERAL EUROPEAN INDEX C ACC	4.01
8	LEGAL & GEN SH DATED GBP CORP BD IDX C INC	4.01
9	POLAR CAPITAL LLP FUNDS HEALTHCARE OPPS.I GBP	3.90
10	FTF BRANDYWINE GLBL INC OPTIMISER FD S INC GBP	3.83

