

RLP BlackRock Consensus 85 Pn

Fund objective

The Fund seeks to achieve a total return for investors. The Fund invests across several asset classes. The Fund may invest in equity or fixed income transferable securities, money-market instruments, deposits and cash and near cash. The Fund will aim to have between 40-85% of its investment exposure in equity securities.

Detailed fund information

RLP BlackRock Consensus **Unit name**

FE fundinfo Crown Rating

Sector Specialist **Domicile** United Kingdom **Fund currency GBX Unit currency GBX** Launch date 31-May-2002 Fund size (as at 31-Mar-2024) £137.2m

Primary asset class Mixed Asset

Inc / Acc Accumulating

Price and charges

Bid price (as at 17-May-2024) GBX 357.50 Offer (as at 17-May-2024) GBX 376.40

price Initial charge n/a

1.00%

Annual charge

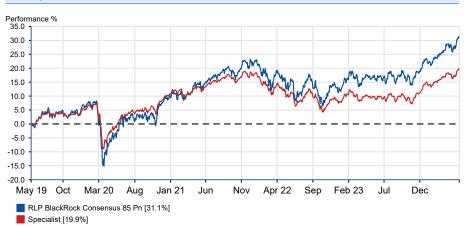
Codes S047 Citicode ISIN GB0031681215

Management information

Address 80 Fenchurch Street, London EC3M 4BY, United Kingdom

020 7506 6500 (Main Number) Tel Website www.rlam.com **Email** BDsupport@rlam.co.uk

Past performance overview fund vs. sector



17/05/2019 - 17/05/2024 Powered by data from FE fundinfo

Cumulative performance (%)

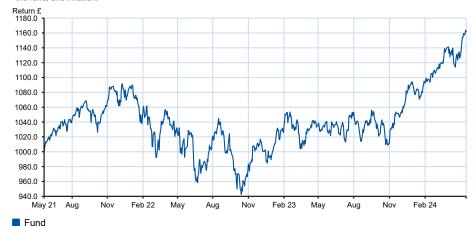
| | YTD | 3m | 6m | 1y | 3ys | 5ys |
|----------------------------------|------|------|-------|-------|-------|-------|
| RLP BlackRock Consensus 85 Pn | +6.1 | +5.1 | +10.2 | +12.4 | +15.7 | +31.1 |
| Specialist | +4.3 | +3.7 | +8.0 | +9.3 | +6.8 | +19.9 |

Discrete performance (%)

| • | ` ' | | | | | |
|----------------------------------|------|-------|------|-------|------|-------|
| | YTD | 2023 | 2022 | 2021 | 2020 | 2019 |
| RLP BlackRock Consensus 85 Pn | +6.1 | +10.0 | -8.3 | +11.9 | +3.4 | +15.2 |
| Specialist | +4.3 | +6.5 | -8.7 | +6.9 | +5.4 | +11.6 |

Growth of £1000 over 3 years

Total return performance of the fund rebased to 1000. Your actual return would be reduced by the cost of buying and selling the fund, and inflation.



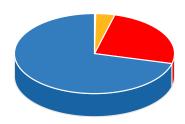
20/05/2021 - 17/05/2024 Powered by data from FE fundinfo

All prices in Pence Sterling (GBX) unless otherwise specified. Price performance figures are calculated on a bid price to bid price basis with net income (dividends) reinvested. Performance figures are shown in Sterling.

RLP BlackRock Consensus 85 Pn

Asset allocation

| Key | Rank | Asset class | % of Fund (31.03.2024) |
|-----|------|-------------------|---------------------------|
| A | 1 | Equity (EQ) | 71.0 |
| В | 2 | Fixed Income (FI) | 24.9 |
| C | 3 | Cash | 3.8 |
| D | 4 | Other | 0.2 |
| E | 5 | Alternatives | 0.1 |



Regional breakdown

No Breakdown Data available

Sector breakdown

No Breakdown Data available

| Top ten holdings | | | | | |
|------------------|------------------------------------|---------------------------|---------------------------|--|--|
| Rank | Holding | % of Fund (30.04.2024) | % of Fund (31.03.2024) | | |
| 1(1) | AQUILA LIFE UK EQUITY INDEX FD S1 | 25.4 | 25.1 | | |
| 2(2) | AQUILA LIFE US EQ INDEX FUND S1 | 23.3 | 21.6 | | |
| 3(3) | AQUILA LIFE OVERSEAS BOND IDX S1 | 14.1 | 14.3 | | |
| 4(4) | AQUILA LIFE EUROPEAN EQ IDX FD S1 | 13.9 | 14.0 | | |
| 5(5) | AQUILA LIFE ALL STX UK GILT IDX S1 | 5.9 | 5.8 | | |
| 6(7) | AQUILA LIFE JAPANESE EQ IDX FD S1 | 4.7 | 4.9 | | |
| 7(6) | AQUILA LIFE CASH FUND S3 | 4.0 | 5.4 | | |
| 8(8) | AQUILA LIFE PAC RIM EQ IDX FD S1 | 2.9 | 2.8 | | |
| 9(9) | AQUILA LIFE CORP BD IDX ALL STX S1 | 2.1 | 2.2 | | |
| 10(10) | AQUILA LIFE ALL STK UK ILG IDX S1 | 2.1 | 2.1 | | |