

#### **Fund Information**

Sector	IA Global
Asset Class	Equity
Launch Date	22-Sep-1984
Fund Size	£544.4m / \$691.6m (30-Apr-2024)
Fund Manager	Global Smaller Companies Group
	Michael Oliveros

### How does FE fundinfo rate this fund?



#### **Investment Details**

Initial Charge	0.90%
Annual Charges	0.90%
Note to charges	Initial Charges: max.;
Minimum Initial Investment	£ 500
Minimum Additional Investment	£ 500
Dividend Policy	Aug 01 (Final)
Prices	
Unit Type	ACC
Mid	677.94(GBX)
Price Date	17 May 2024
Yield	0.65
Codes	
Citicode	GUXU
SEDOL	B8N46D9

B8N46D9
GB00B8N46D97

ISIN

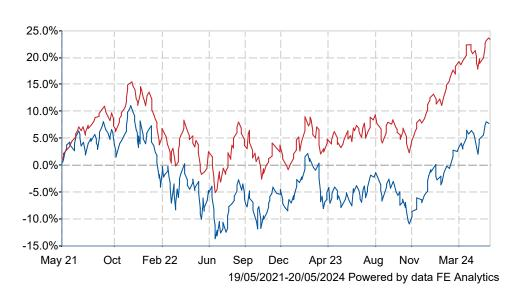
# Invesco Global Smaller Companies (UK)

### ZAcc

### What is the Fund's objective?

The objective of the Fund is to achieve long-term (5 years plus) capital growth. The Fund invests at least 80% of its assets in shares of smaller companies, globally. The Fund may use derivatives (complex instruments) to manage the Fund more efficiently, with the aim of reducing risk, reducing costs and/or generating additional capital or income. The Fund has an active investment approach based on stock selection driven by the fund manager's assessment of valuation. The Fund is not constrained by a benchmark and has a flexible approach with no inbuilt bias to country or sector, with a preference for smaller companies (typically companies that are no larger (by market capitalisation) than the largest company in the MSCI AC World Small Cap Index).

### **Cumulative Performance**

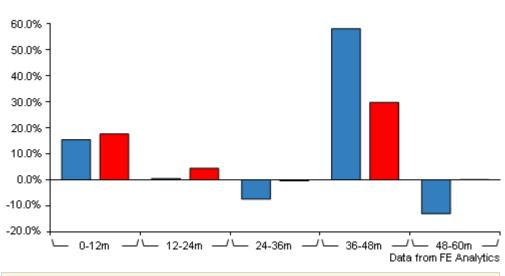


		3m	6m	1yr	3yrs	5yrs
	Invesco Global Smaller Companies (UK) Z Acc	+4.8	+15.0	+15.4	+7.3	+47.6
IA Global		+4.6	+14.0	+17.6	+22.3	+59.0
	Rank within sector	288 / 563	201 / 556	358 / 546	409 / 478	304 / 402
	Quartile	3	2	3	4	4



Data provided by FE fundinfo. Care has been taken to ensure that the information is correct, but FE fundinfo neither warrants, represents nor guarantees the contents of information, nor does it accept any responsibility for errors, inaccuracies, omissions or any inconsistencies herein. Past performance does not predict future performance. it should not be the main or sole reason for making an investment decision. The value of investments and any income from them can fall as well as rise. www.trustnet.com

## Invesco Global Smaller Companies (UK) Z Acc



	0-12m	12m-24m	24m-36m	36m-48m	48m-60m
Invesco Global Smaller Companies (UK) Z Acc	+15.4	+0.5	-7.5	+58.2	-13.1
IA Global	+17.6	+4.4	-0.4	+29.8	+0.1
Rank within sector	358 / 546	445 / 522	394 / 478	16 / 441	370 / 402
Quartile	3	4	4	1	4

All prices in Pence Sterling (GBX) unless otherwise specified. Price total return performance figures are calculated on a bid price to bid price basis (mid to mid for OEICs) with net income (dividends) reinvested. Performance figures are shown in Pound Sterling (GBP).

### **Contact Details**

Address	Invesco Administration Centre, PO Box 586, Darlington, United Kingdom, DL1 9BE
Telephone numbers	MN (Fax Number) 44 20 7543 3588 (Main Number)
 Website	www.invesco.co.uk
Email	enquiry@invesco.com



## Invesco Global Smaller Companies (UK) Z Acc

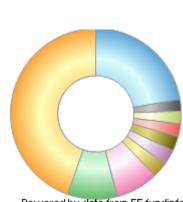
Rank	Asset Classes	%
1	US Small Cap Equities	44.67
2	Japanese Small Cap Equities	9.35
3	UK Small Cap Companies	8.07
4	Danish Small Cap Equities	2.92
5	Indian Small Cap Equity	2.91
6	French Small Cap Equities	2.84
7	Italian Small Cap Equities	2.43
8	Australian Small Cap Equities	2.35
9	Taiwanese Small Cap Equities	2.20
10	Others	22.26

### Regional Breakdown (30 Apr 2024)

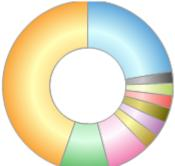
Rank	Regions	%
1	USA	44.67
2	Japan	9.35
3	UK	8.07
4	Denmark	2.92
5	India	2.91
6	France	2.84
7	Italy	2.43
8	Australia	2.35
9	Taiwan	2.20
10	Others	22.26

#### Sector Breakdown (30 Apr 2024)

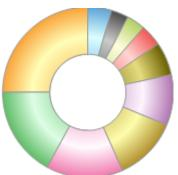
Rank	Sectors	%
1	Industrials	24.95
2	Financials	17.07
3	Information Technology	14.63
4	Consumer Discretionary	12.11
5	Health Care	9.58
6	Materials	6.31
7	Energy	4.05
8	Consumer Staples	3.48
9	Real Estate	3.34
10	Others	4.48



Powered by data from FE fundinfo



Powered by data from FE fundinfo



Powered by data from FE fundinfo

### Top Holdings (30 Apr 2024)

Rank	Largest Holdings	%
1	Planisware	1.65
2	Sprouts Farmers	1.13



Data provided by FE fundinfo. Care has been taken to ensure that the information is correct, but FE fundinfo neither warrants, represents nor guarantees the contents of information, nor does it accept any responsibility for errors, inaccuracies, omissions or any inconsistencies herein. Past performance does not predict future performance. it should not be the main or sole reason for making an investment decision. The value of investments and any income from them can fall as well as rise. www.trustnet.com

# Invesco Global Smaller Companies (UK) Z Acc

3	Royal Unibrew	1.08
4	Taylor Morrison	1.08
5	Summit Materials	0.96
6	Diasorin	0.90
7	Tenet Healthcare	0.89
8	ITT	0.88
9	Bank Of Georgia	0.83
10	Applied Industrial Technologies	0.81

