

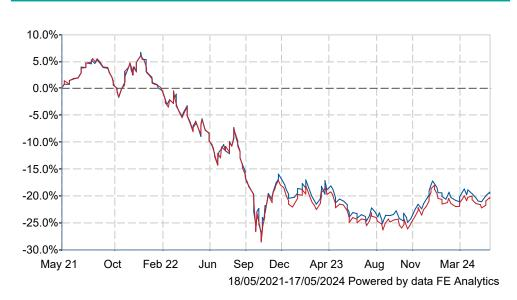
Factsheet as at : 19-May-2024

M&G Gilt & Fixed Interest Income I Acc GBP

What is the Fund's objective?

The Fund aims to provide a higher total return (the combination of capital growth and income), net of the Ongoing Charge Figure, than that of the FTSE UK Conventional Gilts All Stocks Index over any five-year period.

Cumulative Performance



	3m	6m	1yr	3yrs	5yrs
M&G Gilt & Fixed Interest Income I Acc GBP	+1.5	+1.9	+1.8	-19.5	-17.8
IA UK Gilts	+1.8	+2.1	+2.0	-20.5	-17.3
Rank within sector	24 / 33	21/33	14 / 33	11/30	10 / 28
Quartile	3	3	2	2	2

Fund Information

Sector	IA UK Gilts
Asset Class	Fixed Interest
Launch Date	09-Dec-1980
Fund Size	£373.0m / \$473.9m (31-Mar-2024)
Fund Manager	Miles Tym
	Robert Burrows

How does FE fundinfo rate this fund?

FE fundinfo Crown Rating	
AFI	NO
Risk Score	83

Investment Details

0.00%
0.00%
Initial Charges: max.;
£ 500,000
£ 10,000
Mar 01, Jun 01 (Final), Sep 01, Dec 01

Prices

SE ISI

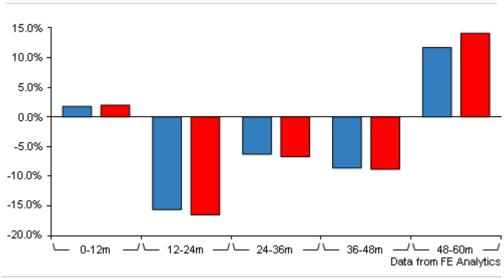
Unit Type	ACC
Mid	1001.71(GBX)
Price Date	17 May 2024
Yield	4.25
Codes	
Citicode	OZDP

ticode	OZDP
DOL	B734BY8
N	GB00B734BY83



Data provided by FE fundinfo. Care has been taken to ensure that the information is correct, but FE fundinfo neither warrants, represents nor guarantees the contents of information, nor does it accept any responsibility for errors, inaccuracies, omissions or any inconsistencies herein. Past performance does not predict future performance. it should not be the main or sole reason for making an investment decision. The value of investments and any income from them can fall as well as rise. www.trustnet.com

M&G Gilt & Fixed Interest Income I Acc GBP



		0-12m	12m-24m	24m-36m	36m-48m	48m-60m
M&G Gilt Income I	& Fixed Interest Acc GBP	+1.8	-15.6	-6.3	-8.6	+11.7
IA UK Gil	ts	+2.0	-16.5	-6.7	-8.8	+14.1
Rank wit	hin sector	14 / 33	12/32	9/30	17 / 29	22 / 28
Quartile		2	2	2	3	4

All prices in Pence Sterling (GBX) unless otherwise specified. Price total return performance figures are calculated on a bid price to bid price basis (mid to mid for OEICs) with net income (dividends) reinvested. Performance figures are shown in Pound Sterling (GBP).

Contact Details

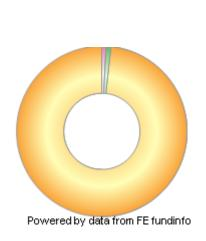
Address	10 Fenchurch Avenue, London, United Kingdom, EC3M 5AG
Telephone numbers	+44 (0)20 7626 4588 (Main Number)
Website	www.mandg.co.uk
Email	info@mandg.co.uk



M&G Gilt & Fixed Interest Income I Acc GBP

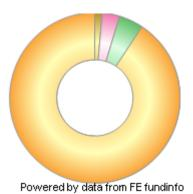
הששבו הנוטנפנוטוו נטו ויופו בטבאן

Rank	Asset Classes	%
1	Government bonds	98.22
2	Cash	0.94
3	Fixed Rate	0.84



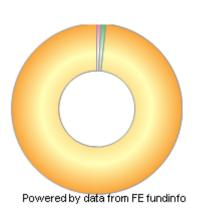
Regional Breakdown (31 Jul 2023)

Rank	Regions	%
1	UK	90.64
2	Germany	4.59
3	Money Market	3.33
4	International	1.44



Sector Breakdown (31 Mar 2024)

Rank	Sectors	%
1	Sovereign	98.22
2	Cash	0.94
3	Government Guaranteed	0.84



Top Holdings (30 Apr 2024)

Rank	Largest Holdings	%
1	UNITED KINGDOM OF GREAT BRITAIN AN 4.125% 29/01/2027	23.92



Data provided by FE fundinfo. Care has been taken to ensure that the information is correct, but FE fundinfo neither warrants, represents nor guarantees the contents of information, nor does it accept any responsibility for errors, inaccuracies, omissions or any inconsistencies herein. Past performance does not predict future performance. it should not be the main or sole reason for making an investment decision. The value of investments and any income from them can fall as well as rise. www.trustnet.com

M&G Gilt & Fixed Interest Income I Acc GBP

2	UNITED KINGDUM UF GREAT BRITAIN AN 4.5% 07/06/2028	20.69
3	UK CONV GILT 0.875% 31/01/2046	6.70
4	UK CONV GILT 2.5% 22/07/2065	6.67
5	UK CONV GILT 0.5 1/31/29 0.5% 31/01/2029	6.20
6	UK CONV GILT 4.5% 07/12/2042	5.34
7	UK CONV GILT 0.625% 22/10/2050	5.00
8	UNITED KINGDOM OF GREAT BRITAIN AN 3.5% 22/10/2025	4.42
9	UK CONV GILT 1.625% 22/10/2054	4.09
10	UK CONV GILT 4% 22/10/2063	3.02

