

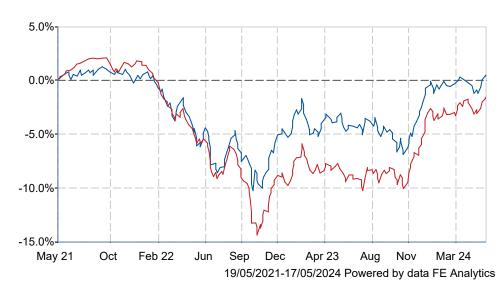
Factsheet as at : 20-May-2024

JPM Global Bond Opportunities C Gr Acc

What is the Fund's objective?

The Global Bond Opportunities Fund seeks to enhance total returns by providing flexible, high-conviction exposure across 15 fixed income sectors and over 50 countries.

Cumulative Performance



		3m	6m	1yr	3yrs	5yrs
JPM Globa Opportuni	al Bond ties C Gr Acc	+0.8	+4.6	+4.4	+0.5	+10.9
IA Sterling Bond	Strategic	+1.8	+5.5	+7.2	-1.6	+9.1
Rank with	n sector	75 / 88	62 / 87	71 / 86	32 / 79	28 / 70
Quartile		4	3	4	2	2

Fund Information

Sector IA Sterling Strategic

Bond

Asset Class Fixed Interest
Launch Date 30-Jan-2015

Fund Size £213.9m / \$271.7m

(17-May-2024)

Fund Manager Bob Michele

Iain Stealey

Andrew Headley

Jeff Hutz

Lisa Coleman

How does FE fundinfo rate this fund?

FE fundinfo Crown

Rating AFI

AFI AFI

Risk Score

43

Other ratings

Morningstar Analyst Rating



Investment Details

Initial Charge 0.00% Annual Charges 0.50%

Note to charges Initial Charges: max.;

Minimum Initial

£ 5,000,000

Investment

Minimum Additional Investment £ 100,000

Dividend Policy Feb 28 (Final), May

31, Aug 31, Nov 30

17 May 2024

Prices

Price Date

Unit Type ACC

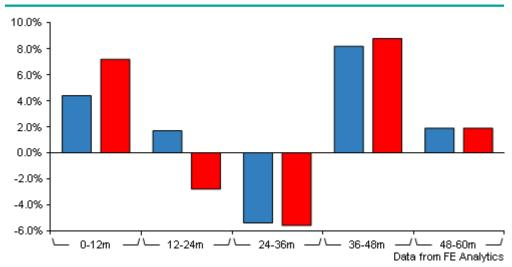
Mid 125.40(GBX)

Yield 3.86



JPM Global Bond Opportunities C Gr Acc

Discrete Performance



	0-12m	12m-24m	24m-36m	36m-48m	48m-60m
JPM Global Bond Opportunities C Gr Acc	+4.4	+1.7	-5.4	+8.2	+1.9
IA Sterling Strategic Bond	+7.2	-2.8	-5.6	+8.8	+1.9
Rank within sector	71 / 86	7 / 83	31 / 79	44 / 74	28 / 70
Quartile	4	1	2	3	2

All prices in Pence Sterling (GBX) unless otherwise specified. Price total return performance figures are calculated on a bid price to bid price basis (mid to mid for OEICs) with net income (dividends) reinvested. Performance figures are shown in Pound Sterling (GBP).

Codes

Citicode M2JP
SEDOL BV9GHX7

ISIN GB00BV9GHX75

Contact Details

Address 60 Victoria Embankment, London E

OJP, EC4Y OJP

Telephone 0800 727 770 (Main Number)

numbers

Website www.jpmorganassetmanagement.c

Email ifaenquiry@jpmorgan.com



JPM Global Bond Opportunities C Gr Acc

Asset Allocation (29 Mar 2024)

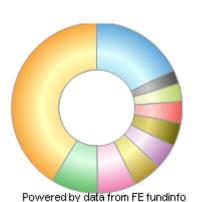
Rank	Asset Classes	%
1	US Fixed Interest	41.26
2	UK Fixed Interest	8.86
3	Luxembourg Fixed Interest	7.29
4	Mexican Fixed Interest	5.42
5	French Fixed Interest	4.83
6	Global Fixed Interest	4.53
7	Italian Fixed Interest	4.14
8	Spanish Fixed Interest	3.35
9	Brazilian Fixed Interest	2.56
10	Others	17.76



Powered by data from FE fundinfo

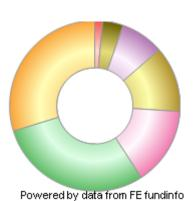
Regional Breakdown (31 Mar 2024)

Rank	Regions	%
1	USA	41.26
2	UK	8.86
3	Luxembourg	7.29
4	Mexico	5.42
5	France	4.83
6	Others	4.53
7	Italy	4.14
8	Spain	3.35
9	Brazil	2.56
10	Others	17.76



Sector Breakdown (31 Mar 2024)

Rank	Sectors	%
1	< BBB	29.78
2	BBB	29.35
3	A	14.84
4	AAA	12.47
5	AA	8.18
6	Non Rated	3.86
7	Cash	1.52



Top Holdings (31 Mar 2024)

Rank	Largest Holdings	%
1	UK Treasury 3.750% 22/10/53	2.80
2	Government of Brazil 10.000% 01/01/27	2.20



JPM Global Bond Opportunities C Gr Acc

Rank	Largest Holdings	%
3	Mexican Bonos 7.750% 29/05/31	1.60
4	Mexican Bonos 7.500% 26/05/33	1.40
5	US Treasury 1.380% 15/07/33	1.10
6	Mexican Bonos 8.000% 24/05/35	1.10
7	Indonesia Treasury 6.620% 15/02/34	0.90
8	Government of Czech Republic 4.900% 14/04/34	0.80
9	Poland Government Bond 6.000% 25/10/33	0.70
10	Government of Czech Republic 4.500% 11/11/32	0.70

