

abrdn MyFolio Managed III Platform 1 Acc GBP

What is the Fund's objective?

To generate growth over the long term (5 years or more) while being managed to a defined level of risk. The fund is part of the MyFolio Managed range, which offers five funds with different expected combinations of investment risk and return. The fund is risk level III, which aims to be the middle risk fund in this range. Risk Target: The defined level of risk referred to above that the management team is targeting is within the range of 45-75% of world stock markets (represented by the MSCI World Index), over 10 years. There is no certainty or promise that this target will be achieved. The Risk Target has been chosen as it represents a risk range which is appropriate for the fund. Performance Comparator: For comparison purposes, investors can compare the fund's long term performance to a basket of assets (before charges) with a risk profile at the lower range of the Risk Target stated above (i.e. 45% of world stock markets), which is considered appropriate given the investment policy and Risk Target of the fund. This basket is composed 15% FTSE All-Share Index, 30% MSCI World ex UK Index and 55% SONIA Index.

Cumulative Performance



	3m	6m	1yr	3yrs	5yrs
abrdn MyFolio Managed III Platform 1 Acc GBP	+4.3	+8.4	+9.5	+3.7	+16.6
IA Volatility Managed	+4.3	+9.0	+10.8	+8.9	+23.8

Fund Information

IA Volatility Managed
Mixed Asset
22-Sep-2010
£2,744.4m / \$3,486.5m (17-May-2024)
Katie Trowsdale
Robert Bowie

How does FE fundinfo rate this fund?

FE fundinfo Crown Rating	
AFI	NO
Risk Score	67

Investment Details

Initial Charge	0.00%
Annual Charges	0.23%
Note to charges	Initial Charges: max.;
Minimum Initial Investment	£ 1,000,000
Minimum Additional Investment	n/a
Dividend Policy	Jan 02, Apr 02, Jul 01 (Final), Oct 02

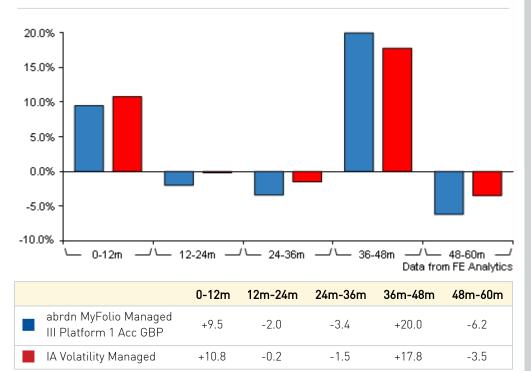
Prices

Unit Type	ACC
Mid	90.80(GBX)
Price Date	17 May 2024
Yield	2.25
Codes	
Codes Citicode	10F1
	10F1 B701F73
Citicode	



Data provided by FE fundinfo. Care has been taken to ensure that the information is correct, but FE fundinfo neither warrants, represents nor guarantees the contents of information, nor does it accept any responsibility for errors, inaccuracies, omissions or any inconsistencies herein. Past performance does not predict future performance. it should not be the main or sole reason for making an investment decision. The value of investments and any income from them can fall as well as rise.

abrdn MyFolio Managed III Platform 1 Acc GBP



Contact Details

Address	Aberdeen Standard Fund Managers Limited, Bow Bells House, 1 Bread Street, London, EC4M 9HH
Telephone numbers	0345 113 6966 (Main Number)
Website	www.aberdeenstandard.com

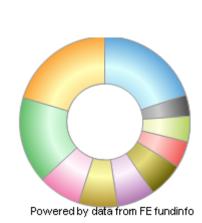
All prices in Pence Sterling (GBX) unless otherwise specified. Price total return performance figures are calculated on a bid price to bid price basis (mid to mid for OEICs) with net income (dividends) reinvested. Performance figures are shown in Pound Sterling (GBP).



abrdn MyFolio Managed III Platform 1 Acc GBP

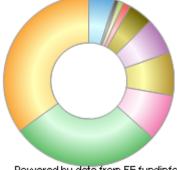
ASSEL ALLUCALIUN (UT MAY LULU)

Rank	Asset Classes	%
1	US Equities	20.40
2	UK Equities	16.50
3	Global Corporate Fixed Interest	8.10
4	Asia Pacific Equities	7.40
5	Global Government Fixed Interest	7.10
6	Property Shares	6.70
7	Alternative Assets	5.00
8	Global Emerging Market Equities	4.90
9	Global Index Linked	4.00
10	Others	19.90



Regional Breakdown (31 May 2023)

Rank	Regions	%
1	USA	35.04
2	UK	28.38
3	Europe ex UK	8.81
4	Asia Pacific ex Japan	8.18
5	International	6.90
6	Japan	4.58
7	China	1.41
8	Money Market	1.00
9	Korea	0.80
10	Others	4.90



Powered by data from FE fundinfo

Top Holdings (30 Apr 2024)

Rank	Largest Holdings	%
1	abrdn Global Govt Bond Tracker Fund X Acc	7.29
2	abrdn American Equity Fund	6.15
3	Vanguard US Equity Index Fund Inst Plus	5.67
4	Absolute Return Global Bond Strategies Fund	5.16
5	EM Local Currency Debt Fund D Acc GBP	4.71
6	abrdn Asia Pacific Equity Fund K Acc	4.61
7	abrdn Global Inflation Linked Bond Fund	4.42
8	abrdn UK Sustainable and Responsible Investment	3.99
9	Global Corporate Bond Fund S Acc Hedged	3.96
10	abrdn American Equity Enhanced Index Fund	3.50

