

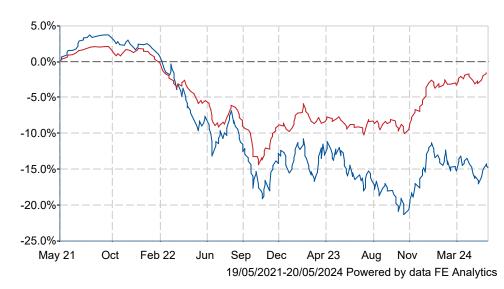
Factsheet as at : 20-May-2024

Janus Henderson Strategic Bond I Inc

What is the Fund's objective?

To provide a return by investing in higher yielding assets including high yield bonds, investment grade bonds, government bonds, preference shares and other bonds. The Fund may also invest in equities.

Cumulative Performance



	3m	6m	1yr	3yrs	5yrs
Janus Henderson Strategic Bond I Inc	+0.3	+2.9	-1.5	-14.7	-3.6
IA Sterling Strategic Bond	+1.7	+5.6	+7.8	-1.6	+9.1
Rank within sector	86 / 88	79 / 87	85 / 86	76 / 79	66 / 70
Quartile	4	4	4	4	4

Fund Information

Sector IA Sterling Strategic

Bond

Asset Class Fixed Interest

Launch Date 11-Oct-1986 **Fund Size** £2,374.2m /

\$3,016.1m (16-May-2024)

Fund Manager John Pattullo

Jenna Barnard

How does FE fundinfo rate this fund?

FE fundinfo Crown

Rating

AFI



Risk Score



Other ratings

Morningstar Analyst Rating



Investment Details

Initial Charge 0.00% Annual Charges 0.60%

Note to charges Initial Charges:;

Minimum Initial £ 3,000,000

Investment

Minimum £ 10,000

Additional Investment

Dividend Policy Jan 01, Apr 01, Jul 01

(Final), Oct 01

Prices

Unit Type INC

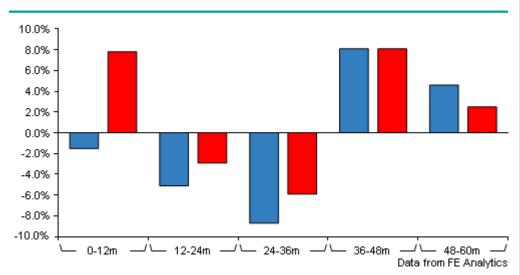
 Mid
 110.60(GBX)

 Price Date
 17 May 2024

Yield 3.70

Janus Henderson Strategic Bond I Inc

Discrete Performance



	0-12m	12m-24m	24m-36m	36m-48m	48m-60m
Janus Henderson Strategic Bond I Inc	-1.5	-5.1	-8.7	+8.1	+4.6
IA Sterling Strategic Bond	+7.8	-2.9	-5.9	+8.1	+2.5
Rank within sector	85 / 86	66 / 83	68 / 79	45 / 74	13 / 70
Quartile	4	4	4	3	1

All prices in Pence Sterling (GBX) unless otherwise specified. Price total return performance figures are calculated on a bid price to bid price basis (mid to mid for OEICs) with net income (dividends) reinvested. Performance figures are shown in Pound Sterling (GBP).

Codes

Citicode HE72 SEDOL 0750208

ISIN GB0007502080

Contact Details

Address 201 Bishopsgate, London,

United Kingdom, EC2M

3AE

Telephone 44 (0)20 7818 1819 (Fax

numbers Number)

44 (0)20 7818 1818 (Main

Number)

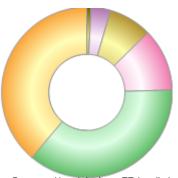
Website www.janushenderson.com



Janus Henderson Strategic Bond I Inc

Asset Allocation (30 Apr 2024)

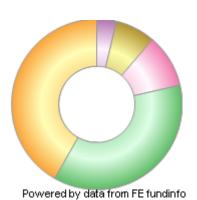
Rank	Asset Classes	%
1	Investment Grade Corporate Bonds	38.85
2	Government Bonds	36.58
3	Asset or Mortgage Backed	11.87
4	High Yield Corporate Bonds	8.24
5	Cash	3.68
6	Preference Shares	0.76
7	Derivatives	0.01



Powered by data from FE fundinfo

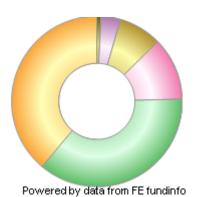
Regional Breakdown (30 Apr 2024)

Rank	Regions	%
1	North America	41.76
2	United Kingdom	36.91
3	Europe	10.08
4	Pacific Region	7.56
5	Cash	3.68



Sector Breakdown (30 Apr 2024)

Rank	Sectors	%
1	Investment Grade Non-Financial Corporate Bonds	38.85
2	Government Bonds	36.58
3	Asset or Mortgage Backed	11.87
4	High Yield Non-Financial Corporate Bonds	8.24
5	Cash and Derivatives	3.70
6	Preference Shares	0.76



Top Holdings (30 Apr 2024)

Rank	Largest Holdings	%
1	United Kingdom Gilt 4.25% 2032	8.36



Janus Henderson Strategic Bond I Inc

Rank	Largest Holdings	%
2	United Kingdom Gilt 3.50% 2025	4.50
3	Fannie Mae Pool 3.00% 2052	3.77
4	United Kingdom Gilt 3.25% 2033	3.60
5	United Kingdom Gilt 1.625% 2028	2.96
6	Australia Government Bond 4.50% 2033	2.49
7	United Kingdom Gilt 0.625% 2050	2.26
8	Australia Government Bond 2.75% 2041	2.24
9	Bundesrepublik Deutschland Bundesanleihe 2.60% 2033	1.93
10	Bundesrepublik Deutschland Bundesanleihe 2050	1.58

