

#### **Fund Information**

Sector	Currency - Sterling
Asset Class	Money Market
Launch Date	06-Jun-2000
Fund Size	£13,771.6m / \$17,495.4m (16-May-2024)
Fund Manager	Team Managed

# How does FE fundinfo rate this fund?

FE fundinfo Crown Rating	
AFI	NO
Risk Score	3

#### **Investment Details**

Initial Charge	0.00%
Annual Charges	0.15%
Note to charges	Initial Charges: max.;
Minimum Initial Investment	£ 10,000
Minimum Additional Investment	n/a
Dividend Policy	n/a
Prices	
Unit Type	ACC
Mid	11159.97(GBP)
Price Date	17 May 2024
Yield	5.12
Codes	
Citicode	18BQ
SEDOL	B8KJ143

IE00B8KJ1435



ISIN

#### 8.5% 7.5% 6.5% 5.5% 4.5% 3.5% 2.5% 1.5% 0.5% -0.5% Oct Feb 22 May 21 Jun Sep Dec Apr 23 Jul Oct Feb 24 18/05/2021-17/05/2024 Powered by data FE Analytics

		3m	6m	1yr	3yrs	5yrs
	ling Liquid es R Acc	+1.3	+2.6	+5.2	+8.1	+8.8
Curren	cy - Sterling	+0.9	+2.0	+4.0	+7.4	+7.9
Rank w	ithin sector	13 / 42	10/37	8 / 35	5 / 33	4 / 28
Quartile	9	2	1	1	1	1

## GS Sterling Liquid Reserves R Acc

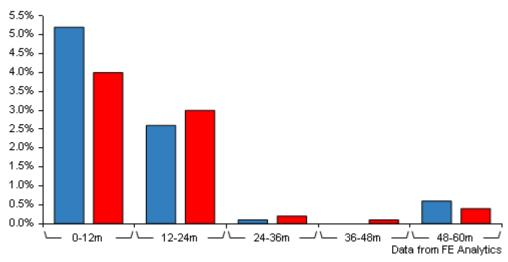
#### What is the Fund's objective?

The investment objective of the Sterling Liquid Reserves Fund is to maximise current income to the extent consistent with the preservation of capital and the maintenance of liquidity by investing in a diversified portfolio of high quality money market securities.

#### **Cumulative Performance**

### GS Sterling Liquid Reserves R Acc

#### **Discrete Performance**



	0-12m	12m-24m	24m-36m	36m-48m	48m-60m
GS Sterling Liquid Reserves R Acc	+5.2	+2.6	+0.1	+0.0	+0.6
Currency - Sterling	+4.0	+3.0	+0.2	+0.1	+0.4
Rank within sector	8/35	10/36	9/34	17/30	10 / 28
Quartile	1	2	1	3	2

Price total return performance figures are calculated on a bid price to bid price basis (mid to mid where applicable) with gross income (dividends) reinvested. Performance figures are shown in Pound Sterling (GBP).

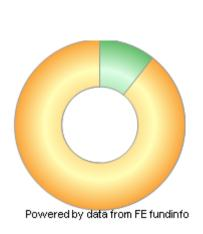
#### **Contact Details**

Address	Plumtree Court, 25 Shoe Lane, London, United Kingdom, EC4A 4AU
Telephone numbers	+44 207 774 6366 (Main Number)
Website	www.gsam.com
Email	GSAMFundData@ny.email.gs.com



#### Asset Allocation (30 Apr 2024)

Rank	Asset Classes	%
1	Money Market	89.44
2	UK Gilts	10.56

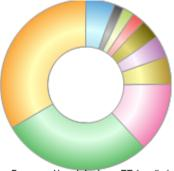


#### Regional Breakdown (30 Apr 2024)

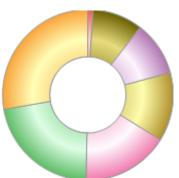
Rank	Regions	%
1	UK	33.39
2	France	28.51
3	Japan	13.21
4	China	5.33
5	USA	4.08
6	Netherlands	3.74
7	Finland	2.40
8	Belgium	2.05
9	Australia	1.77
10	Others	5.52

#### Sector Breakdown (30 Apr 2024)

Rank	Sectors	%
1	Certificates of Deposit	27.70
2	Repurchase Agreement	21.94
3	Asset Backed Commercial Paper	16.53
4	TIME DEPOSIT	13.01
5	Commercial Paper	10.25
6	UK TREASURY BILL	9.54
7	SOVEREIGN OBLIGATION	1.02



Powered by data from FE fundinfo



Powered by data from FE fundinfo

### Top Holdings (30 Apr 2024)

Rank	Largest Holdings	%
1	CITIGROUP GLOBAL MARKETS LIMITED	6.04
2	SOCIETE GENERALE	3.56



Data provided by FE fundinfo. Care has been taken to ensure that the information is correct, but FE fundinfo neither warrants, represents nor guarantees the contents of information, nor does it accept any responsibility for errors, inaccuracies, omissions or any inconsistencies herein. Past performance does not predict future performance. it should not be the main or sole reason for making an investment decision. The value of investments and any income from them can fall as well as rise. **www.trustnet.com** 

## GS Sterling Liquid Reserves R Acc

Rank	Largest Holdings	%
3	SOCIETE GENERALE	3.56
4	ROYAL BANK OF CANADA-LONDON BRANCH	3.20
5	BNP PARIBAS	2.18
6	UNITED KINGDOM OF GREAT BRITAIN AND NORTHERN IRELAND	1.75
7	LMA	1.49
8	INDUSTRIAL AND COMMERCIAL BANK OF CHINA LIMITED	1.42
9	INDUSTRIAL AND COMMERCIAL BANK OF CHINA LIMITED	1.42
10	CITIGROUP GLOBAL MARKETS LIMITED	1.33

