

Factsheet as at: 20-May-2024

## Vanguard US Equity Index Acc GBP

## What is the Fund's objective?

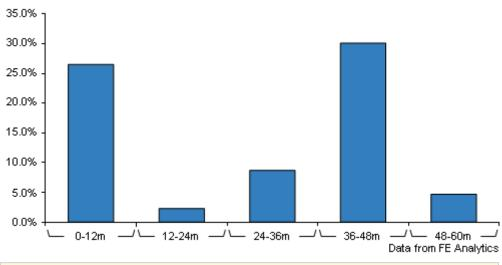
The Fund seeks to track the performance of the Standard and Poor's Total Market

#### **Cumulative Performance**



	3m	6m	1yr	3yrs	5yrs
Vanguard US Equity Index Acc GBP	+4.9	+15.9	+26.5	+40.6	+91.6

### Discrete Performance



	0-12m	12m-24m	24m-36m	36m-48m	48m-60m
Vanguard US Equity Index Acc GBP	+26.5	+2.3	+8.7	+30.1	+4.7

All prices in Pence Sterling (GBX) unless otherwise specified. Price total return performance figures are calculated on a bid price to bid price basis (mid to mid for OEICs) with net income (dividends) reinvested. Performance figures are shown in Pound Sterling (GBP).

#### **Fund Information**

Benchmark n/a

**Asset Class** Equity

Launch Date 23-Jun-2009

Fund Size £14,869.3m /

\$18,890.0m (17-May-2024)

## How does FE fundinfo rate this fund?

Risk Score

#### Other ratings

Morningstar Analyst Rating



#### **Investment Details**

0.00% Initial Charge 0.10% **Annual Charges** 

Note to charges Initial Charges: max.;

£ 1,000,000

Minimum Initial

Investment

Minimum n/a

Additional Investment

Dividend Policy Nov 01 (Final)

#### **Prices**

Unit Type ACC

Mid 925.26(GBP) Price Date 17 May 2024

Yield 0.78

#### Codes

Citicode FPD3

**SEDOL** B5B71Q7

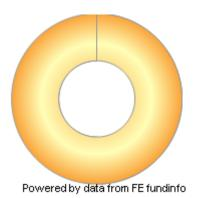
ISIN GB00B5B71Q71



# Vanguard US Equity Index Acc GBP

#### Asset Allocation (31 Mar 2024)

Rank	Asset Classes	%
1	US Equities	99.93
2	International Equities	0.03
3	Canadian Equities	0.03
4	Indian Equities	0.01



## **Contact Details**

Address The Walbrook Building, 25

Walbrook, London, EC4N

8AF

**Telephone** 0800 917 5508 (Main

**numbers** Number)

Email

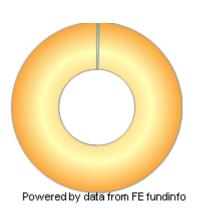
Website www.vanguard.co.uk/

professional/

enquiries@vanguard.co.uk

## Regional Breakdown (30 Apr 2024)

Rank	Regions	%	ò
1	USA	99.	48
2	Money Market	0.	45
3	Canada	0.	03
4	Others	0.	03
5	India	0.	01



## Sector Breakdown (30 Apr 2024)

Rank	Sectors	%
1	Information Technology	27.61
2	Financials	13.68
3	Health Care	12.14
4	Consumer Discretionary	10.38
5	Industrials	10.01
6	Communication Services	8.39
7	Consumer Staples	5.71
8	Energy	4.17
9	Materials	2.62
10	) Others	5.29



Powered by data from FE fundinfo

## Top Holdings (30 Apr 2024)

Rank	Largest Holdings	%
1	Microsoft Corp.	5.91
2	Apple Inc.	5.05

# Vanguard US Equity Index Acc GBP

Rank	Largest Holdings	%
3	NVIDIA Corp.	4.36
4	Alphabet Inc.	3.62
5	Amazon.com Inc.	3.27
6	Meta Platforms Inc.	1.93
7	Berkshire Hathaway Inc.	1.47
8	Eli Lilly & Co.	1.27
9	Broadcom Inc.	1.17
10	JPMorgan Chase & Co.	1.13

