

BlackRock Aquila Life Balanced Pn

Fund objective

This fund invests in UK and overseas equities and British government fixed income and index-linked gilts. This helps to meet the aim of providing returns in excess of inflation whilst the holdings in gilts and index-linked gilts provides stability and helps to diversify risk within the fund. The fund has approximately 55% invested in UK equities, 20% in overseas equities and 25% in British government fixed income gilts and index-linked gilts.

Detailed fund information

Unit name

BlackRock Aquila Life Balanced Pn

FE fundinfo Crown Rating

Sector

Mixed Investment 40-85%

Shares

Domicile

United Kingdom

Fund currency

GBX

Unit currency

GBX

Launch date

01-Mar-2000

Fund size (as at 31-Aug-2021)

£16.4m

Primary asset class

Mixed Asset

Inc / Acc

Accumulating

Price and charges

Mid price (as at 16-May-2024) GBX 788.33

Initial charge

Annual charge

n/a

Codes

Citicode ISIN

B413

Management information

Address

12, Throgmorton Avenue,

London, England

www.blackrock.co.uk

GB00B00C1V31

Tel

+44 (0)207 743 1800 (Main

Number)

Website

Email ClientServices@BlackRock.com

Past performance overview fund vs. sector



17/05/2019 - 16/05/2024 Powered by data from FE fundinfo

Cumulative performance (%)

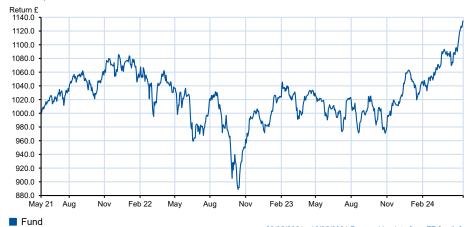
	YTD	3m	6m	1y	3ys	5ys
BlackRock Aquila Life Balanced Pn	+7.0	+8.0	+11.4	+11.6	+13.7	+26.6
Mixed Investment 40-85% Shares	+5.9	+5.1	+10.3	+11.6	+10.5	+27.1

Discrete performance (%)

	YTD	2023	2022	2021	2020	2019
BlackRock Aquila Life Balanced Pn	+7.0	+8.2	-8.8	+12.9	+0.1	+16.5
Mixed Investment 40-85% Shares	+5.9	+8.3	-10.1	+10.3	+5.1	+15.1

Growth of £1000 over 3 years

Total return performance of the fund rebased to 1000. Your actual return would be reduced by the cost of buying and selling



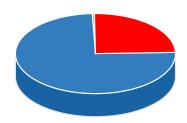
20/05/2021 - 16/05/2024 Powered by data from FE fundinfo All prices in Pence Sterling (GBX) unless otherwise specified. Price performance figures are calculated on a bid price to bid price basis with net income (dividends) reinvested. Performance figures are shown in Sterling.

Source: FE fundinfo You should not use past performance as a suggestion of future performance. It should not be the main or sole reason for making an investment decision. The value of investments and any income from them can fall as well as rise. You may not get back the amount you invested. Tax concessions are not guaranteed their value will depend on individual circumstances and may change in the future. Fund performance data is based on a (bid to bid) basis and doesn't take into account fees and expenses which are specific to individual plans. Details are available on request.

BlackRock Aquila Life Balanced Pn

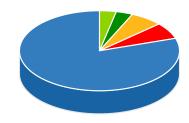
Asset allocation

Key	Rank	Asset class	% of Fund (31.03.2024)	% of Fund (29.02.2024)
A	1(1)	Equity (EQ)	75.5	(75.6)
В	2(2)	Fixed Income (FI)	24.7	(24.8)
C	3(3)	Other	0.5	(0.5)
D	4(4)	Alternatives	0.1	(0.1)
E	5(5)	Cash	-0.8	(-0.9)



Regional breakdown

Key	Rank	Region	% of Fund (31.03.2024)	% of Fund (28.02.2024)
A 	1(1)	AQUILA LIFE UK EQUITY INDEX FD S1	80.0	(79.7)
В	2(2)	AQUILA LIFE US EQ INDEX FUND S1	6.6	(6.7)
C	3(3)	AQUILA LIFE EUROPEAN EQ IDX FD S1	6.6	(6.6)
D	4(5)	AQUILA LIFE PAC RIM EQ IDX FD S1	3.4	(3.4)
E	5(4)	AQUILA LIFE JAPANESE EQ IDX FD S1	3.4	(3.6)



Sector breakdown

No Breakdown Data available

Top ten holdings

No holdings data available

