

Factsheet as at: 25-Aug-2024

BlackRock UK Absolute Alpha D Acc

What is the Fund's objective?

The Fund aims to achieve positive absolute returns on your investment (i.e. an increase in the overall value of the Fund) over a period of 12 months regardless of market conditions. As such, the Fund will not be managed against any United Kingdom (UK) equity index. The Fund will be managed with the aim of delivering absolute (more than zero) returns on a 12 month basis in any market conditions. However, an absolute return is not guaranteed over a 12 month or any period and the Fund may experience periods of negative return. The Fund's capital is at risk. The Fund aims to gain investment exposure to equity securities (e.g. shares) and equity-related securities of, or giving exposure to, companies incorporated or listed in the UK. At least 50% of the Fund's gross investment exposure will at all times be in companies incorporated in the UK. The Fund may also gain exposure on an ancillary basis, up to 20% of its gross investment exposure, to equities issued by companies that are not incorporated or listed in the UK. Gross investment exposure is a measure of the Fund's total market exposure, calculated by aggregating the absolute exposure of each investment position of the Fund including both long positions (i.e. the purchase of an asset by the Fund with the expectation the asset will rise in value) and short positions (as further described below) but excluding

Cumulative Performance



| | 3m | 6m | 1yr | 3yrs | 5yrs |
|--------------------------------------|------|------|------|-------|-------|
| BlackRock UK Absolute Alpha D Acc | +1.6 | +5.4 | +9.6 | +22.0 | +24.9 |
| IA Targeted Absolute Return | +1.1 | +3.8 | +8.9 | +9.7 | +17.0 |

Fund Information

Sector IA Targeted Absolute

Return

Asset Class Equity

Launch Date 29-Apr-2005

Fund Size £133.4m/\$176.0m

(23-Aug-2024)

Fund Manager Oliver Dixon


Dan Whitestone

How does FE fundinfo rate this fund?

FE fundinfo Crown

Rating

Risk Score



Other ratings

Morningstar **Analyst Rating**



Investment Details

Initial Charge 0.00% **Annual Charges** 0.75%

Note to charges Initial Charges: max.;

£ 100.000 Minimum Initial

Investment

Minimum Additional £ 100

Investment

Dividend Policy Mar 01 (Final), Sep

Prices

Unit Type ACC Bid 188.31(GBX) Offer 188.60(GBX)

Price Date 23 Aug 2024

Yield 0.00

Codes

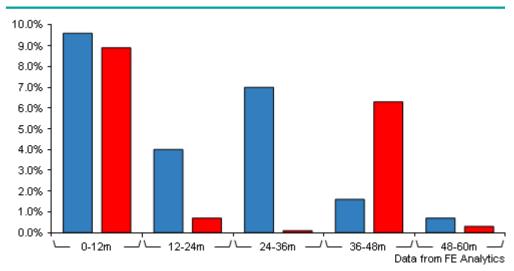
Citicode FMP0 **SEDOL** B5ZNQ99

ISIN GB00B5ZNQ990



BlackRock UK Absolute Alpha D Acc

Discrete Performance



| | 0-12m | 12m-24m | 24m-36m | 36m-48m | 48m-60m |
|--------------------------------------|-------|---------|---------|---------|---------|
| BlackRock UK Absolute Alpha D Acc | +9.6 | +4.0 | +7.0 | +1.6 | +0.7 |
| IA Targeted Absolute Return | +8.9 | +0.7 | +0.1 | +6.3 | +0.3 |

All prices in Pence Sterling (GBX) unless otherwise specified. Price total return performance figures are calculated on a bid price to bid price basis (mid to mid for OEICs) with net income (dividends) reinvested. Performance figures are shown in Pound Sterling (GBP).

Contact Details

Address 12 Throgmorton Avenue,

London, EC2N 2DL

020 7743 1000 (Fax Telephone numbers

Number)

0800 445 522 (Main

Number)

Website www.blackrock.co.uk

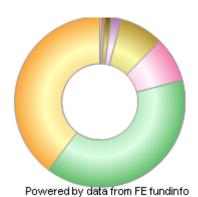
Email uk.investor@blackrock.com



BlackRock UK Absolute Alpha D Acc

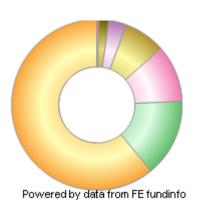
Asset Allocation (30 Jun 2024)

| Rank | Asset Classes | % |
|------|------------------|-------|
| 1 | UK Equities | 40.08 |
| 2 | Money Market | 39.71 |
| 3 | Others | 8.64 |
| 4 | US Equities | 8.44 |
| 5 | Dutch Equities | 1.91 |
| 6 | Irish Equities | 1.28 |
| 7 | Swiss Equities | 0.54 |
| 8 | French Equities | 0.43 |
| 9 | Foreign Exchange | 0.00 |
| 10 | Others | -1.03 |



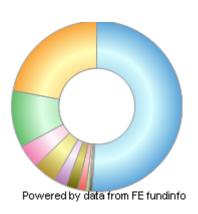
Regional Breakdown (30 Jun 2024)

| Rank | Regions | % |
|------|-------------|-------|
| 1 | Europe | 61.34 |
| 2 | UK | 14.76 |
| 3 | Ireland | 10.94 |
| 4 | Belgium | 7.94 |
| 5 | France | 3.43 |
| 6 | Netherlands | 1.91 |
| 7 | USA | 0.44 |
| 8 | Sweden | 0.00 |
| 9 | Switzerland | -0.01 |
| 10 | Germany | -0.75 |



Sector Breakdown (31 Jul 2024)

| Rank | Sectors | % |
|------|--------------------|-------|
| 1 | Industrials | 21.95 |
| 2 | Financials | 10.82 |
| 3 | Consumer Services | 4.46 |
| 4 | Technology | 4.44 |
| 5 | Oil & Gas | 2.43 |
| 6 | Health Care | 2.29 |
| 7 | Consumer Goods | 1.51 |
| 8 | Basic Materials | 0.60 |
| 9 | Telecommunications | 0.59 |
| 10 | Others | 50.91 |



Top Holdings (31 Jul 2024)

| Rank | Largest Holdings | % |
|------|-------------------|------|
| 1 | COMPASS GROUP PLC | 2.63 |
| 2 | RELX PLC | 2.49 |



BlackRock UK Absolute Alpha D Acc

| Rank | Largest Holdings | % |
|------|---------------------------------|------|
| 3 | SMURFIT WESTROCK PLC | 2.43 |
| 4 | SHELL PLC | 2.43 |
| 5 | BARRATT DEVELOPMENTS PLC | 2.27 |
| 6 | LONDON STOCK EXCHANGE GROUP PLC | 2.24 |
| 7 | BREEDON GROUP PLC | 2.21 |
| 8 | CRH PLC | 2.16 |
| 9 | GREAT PORTLAND ESTATES PLC | 2.06 |
| 10 | EXPERIAN PLC | 2.05 |

