

Factsheet as at : 23-Aug-2024

Fund Information

Sector	IA Flexible Investment
Asset Class	Mixed Asset
Launch Date	31-Dec-2001
Fund Size	£119.5m / \$156.4m (31-Jul-2024)
Fund Manager	Peter Walls
	Andrew Davey

How does FE fundinfo rate this fund?

FE fundinfo Crown Rating	
Risk Score	94

Investment Details

Initial Charge	2.50%
Annual Charges	0.75%
Note to charges	Initial Charges: max.;
Minimum Initial Investment	£ 100,000
Minimum Additional Investment	£ 1,000
Dividend Policy	Sep 30 (Final)
Prices	
Unit Type	INC
Mid	600.91(GBX)
Price Date	22 Aug 2024
Yield	1.86
Codes	

Unit Type	INC
Mid	600.91(GBX)
Price Date	22 Aug 2024
Yield	1.86
Codes	

Citico SEDO ISIN

de	UJ91
L	3121801
	GB0031218018



What is the Fund's objective?

The Unicorn Mastertrust Fund aims to achieve long term capital growth by primarily investing in a range of listed investment companies

Cumulative Performance



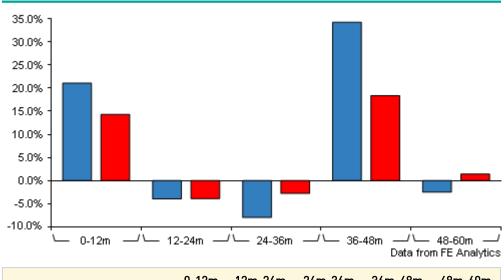
	3m	6m	1yr	3yrs	5yrs
Unicorn Mastertrust B	+1.2	+10.6	+21.1	+7.0	+40.0
IA Flexible Investment	+0.5	+5.3	+14.3	+6.8	+28.2
Rank within sector	46 / 164	3 / 163	4 / 159	70 / 141	31 / 121
Quartile	2	1	1	2	1



Data provided by FE fundinfo. Care has been taken to ensure that the information is correct, but FE fundinfo neither warrants, represents nor guarantees the contents of information, nor does it accept any responsibility for errors, inaccuracies, omissions or any inconsistencies herein. Past performance does not predict future performance. it should not be the main or sole reason for making an investment decision. The value of investments and any income from them can fall as well as rise. www.trustnet.com

Unicorn Mastertrust B

Discrete Performance



	0-12m	12m-24m	24m-36m	36m-48m	48m-60m
Unicorn Mastertrust B	+21.1	-4.0	-8.0	+34.3	-2.5
IA Flexible Investment	+14.3	-3.9	-2.8	+18.4	+1.4
Rank within sector	4 / 159	82 / 152	119 / 141	2/130	99 / 121
Quartile	1	3	4	1	4

All prices in Pence Sterling (GBX) unless otherwise specified. Price total return performance figures are calculated on a bid price to bid price basis (mid to mid for OEICs) with net income (dividends) reinvested. Performance figures are shown in Pound Sterling (GBP).

Contact Details

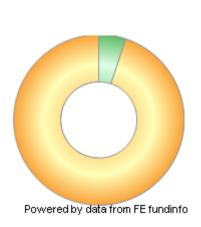
Address	Unicorn Investment Funds -, Unicorn Mastertrust Fund, Hamilton Centre Rodney Way, Chelmsford, Essex, London, CM1 3BY
Telephone numbers	0345 026 4287 (Dealing & Administration)
Website	www.unicornam.com
Email	unicorn@apexgroup.com



Unicorn Mastertrust B

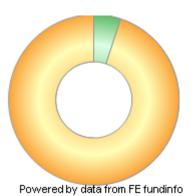
Asset Allocation (31 Jul 2024)

%	Asset Classes	Rank
4.86	quities 9	1
5.14	ey Market	2



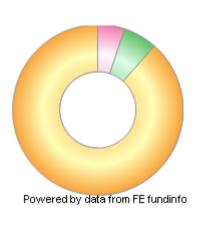
Regional Breakdown (31 Jul 2024)

ney Market	94.86
vev Market	
icy market	5.14



Sector Breakdown (31 Jul 2024)

Rank	Sectors	%
1	Closed End Investments	88.43
2	Investment Banking and Brokerage Services	6.44
3	Cash	5.14



Top Holdings (31 Jul 2024)

Rank	Largest Holdings	%
1	OAKLEY CAPITAL INVESTMENTS	3.95

Data provided by FE fundinfo. Care has been taken to ensure that the information is correct, but FE fundinfo neither warrants, represents nor guarantees the contents of information, nor does it accept any responsibility for errors, inaccuracies, omissions or any inconsistencies herein. Past performance does not predict future performance. It should not be the main or sole reason for making an investment decision. The value of investments and any income from them can fall as well as rise.



Unicorn Mastertrust B

Rank	Largest Holdings	%
2	HARBOURVEST GLOBAL PRIVA	3.42
3	ABERFORTH SMALLER COS-ORD	3.28
4	ICG ENTERPRISE TRUST PLC	3.23
5	HERALD INVESTMENT TRUST PLC	3.19
6	BLACKROCK WORLD MINING TRUST	2.97
7	AVI JAPAN OPPORTUNITY TRUST	2.95
8	STRATEGIC EQUITY CAPITAL PLC	2.83
9	AVI GLOBAL TRUST PLC	2.81
10	PERSHING SQUARE HOLDINGS LTD	2.79

