

Factsheet as at : 23-Aug-2024

BNY Mellon FutureLegacy 3 Institutional W Acc GBP

What is the Fund's objective?

To achieve capital growth and potential for income over the long term (5 years or more) while being managed to a pre-defined level of risk. The Fund will aim to maintain a risk profile classification of 3 from a scale of 1 (lowest) to 10 (highest) which is assessed against the risk ratings scale provided by an external third party risk rating agency.

Cumulative Performance



	3m	6m	1yr	3yrs	5yrs
BNY Mellon FutureLegacy 3 Institutional W Acc GBP	+2.1	+3.6	+9.0	n/a	n/a
IA Volatility Managed	+1.6	+5.5	+14.0	+5.9	+21.5

Fund Information

Sector IA Volatility Managed

Asset Class Mixed Asset
Launch Date 07-Feb-2023

Fund Size £22.9m / \$29.9m

(31-Jul-2024)

Fund Manager Bhavin Shah

Martin Chambers

How does FE fundinfo rate this fund?

Alpha Manager Rating Bhavin Shah

FE fundinfo Crown

Fund with short

Rating

history

Risk Score

31

Investment Details

Initial Charge 0.00%

Annual Charges 0.45%

Note to charges n/a

Minimum Initial Investment £ 500,000

Minimum Additional n/a

Investment

Dividend Policy

n/a

Prices

Unit Type ACC

 Mid
 108.49[GBX]

 Price Date
 22 Aug 2024

Yield 3.34

Codes

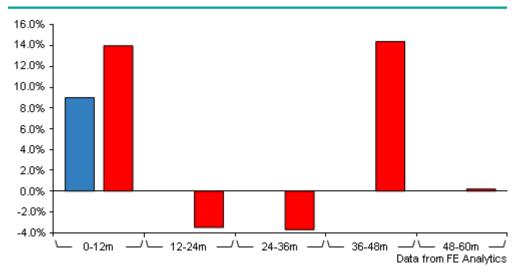
Citicode S9PW

SEDOL BQH86S8

ISIN GB00BQH86S85

BNY Mellon FutureLegacy 3 Institutional W Acc GBP

Discrete Performance



	0-12m	12m-24m	24m-36m	36m-48m	48m-60m
BNY Mellon FutureLegacy 3 Institutional W Acc GBP	+9.0	n/a	n/a	n/a	n/a
■ IA Volatility Managed	+14.0	-3.5	-3.7	+14.4	+0.2

All prices in Pence Sterling (GBX) unless otherwise specified. Price total return performance figures are calculated on a bid price to bid price basis (mid to mid for OEICs) with net income (dividends) reinvested. Performance figures are shown in Pound Sterling (GBP).

Contact Details

Address BNY Mellon Centre, 160

Queen Victoria Street, London, EC4V 4LA

Telephone 0207 163 8888 (Main Number)

numbers

Website www.bnymellonim.com

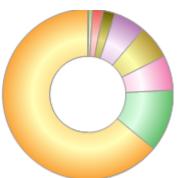
Email salessupport@bnymellon.com



BNY Mellon FutureLegacy 3 Institutional W Acc GBP

Asset Allocation (30 Jun 2024)

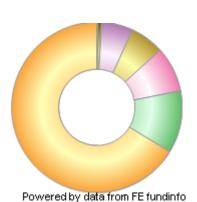
Rank	Asset Classes	%
1	Overseas Bonds	64.00
2	North American Equities	11.80
3	UK Bonds	6.60
4	Cash	6.40
5	Europe ex UK Equities	6.00
6	Other International Equities	2.30
7	UK Equities	2.00
8	Asia Pacific ex. Japan Equities	0.70
9	Japan Equities	0.20



Powered by data from FE fundinfo

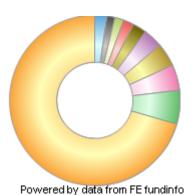
Regional Breakdown (30 Jun 2024)

Rank	Regions	%
1	Overseas Bonds	66.30
2	North American Equities	11.80
3	UK Equities	8.60
4	Cash	6.40
5	Europe ex UK Equities	6.00
6	Asia Pacific ex. Japan Equities	0.70
7	Japan Equities	0.20



Sector Breakdown (30 Jun 2024)

Rank	Sectors	%
1	UK Bonds	70.50
2	Cash	6.40
3	Financials	4.90
4	Information Technology	4.40
5	Health Care	3.70
6	Industrials	2.60
7	Consumer Staples	2.00
8	Consumer Discretionary	1.70
9	Utilities	1.50
10	Others	2.30



Top Holdings (30 Jun 2024)

Rank	Largest Holdings	%
1	5Y T-Note (CBT) Sep 24	12.30
2	2Y T-Note (CBT) Sep 24	11.40



BNY Mellon FutureLegacy 3 Institutional W Acc GBP

Rank	Largest Holdings	%
3	Government Of The United States Of America 0.0% 29-nov-2024	8.30
4	Government Of The United States Of America 0.0% 24-oct-2024	7.80
5	US T-Bond (CBT) Sep 24	5.00
6	Government Of The United States Of America 2.625% 31-jan-2026	3.30
7	Government Of The United States Of America 0.125% 15-jan-2031	2.30
8	Government Of The United States Of America 1.125% 15-jan-2025	2.00
9	Government Of Brazil 0.0% 01-jan-2028	1.40
10	10Y Australia T-Bond (SFE) Sep 24	1.30

