

Factsheet as at: 24-Aug-2024

Stewart Investors Asia Pacific Sustainability B GBP Acc

What is the Fund's objective?

The Fund aims to achieve capital growth over the long term (at least five years). The Fund invests in shares of companies based in or where the majority of their activities take place in the Asia Pacific region excluding Japan. The Fund invests in shares of high quality companies which are positioned to benefit from, and contribute to, the sustainable development of the countries in which they operate. Investment decisions around high quality companies are based on three key points: (i) Quality of management. (ii) Quality of the company including its social usefulness, their environmental impacts and efficiency and responsible business practices. (iii) Quality of the company's finances and their financial performance. Sustainability is a key part of the approach. The Fund may invest up to 10% in other funds. The Fund may use derivatives to reduce risk or to manage the Fund more efficiently.

Cumulative Performance



	3m	6m	1yr	3yrs	5yrs
Stewart Investors Asia Pacific Sustainability B GBP Acc	+1.7	+5.0	+10.7	+9.3	+44.7
IA Specialist	-0.6	+3.6	+10.9	+8.4	+26.5

Fund Information

Sector IA Specialist

Asset Class Equity

Launch Date 19-Dec-2005

Fund Size £681.3m / \$898.9m

(31-Jul-2024)

Fund Manager David Gait

Sashi Reddy

How does FE fundinfo rate this fund?

Alpha Manager

Rating

FE fundinfo Crown

Rating

Risk Score

David Gait

Other ratings

Morningstar **Analyst Rating**



Investment Details

Initial Charge n/a **Annual Charges** 0.85%

Note to charges Initial Charges: max.;

Minimum Initial £ 1,000

Investment

£ 500

Minimum Additional

Investment

Dividend Policy Feb 01, Aug 01 (Final)

Prices

Unit Type ACC

Mid 894.22(GBX) Price Date 23 Aug 2024

Yield 0.53

Codes

Citicode Q048

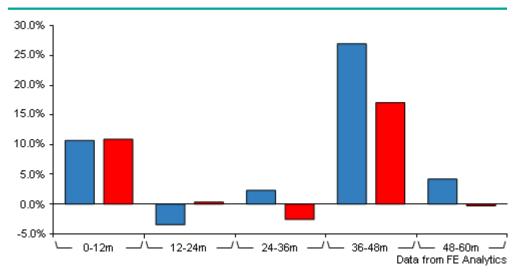
SEDOL B0TY6V5

ISIN GB00B0TY6V50



Stewart Investors Asia Pacific Sustainability B GBP Acc

Discrete Performance



	0-12m	12m-24m	24m-36m	36m-48m	48m-60m
Stewart Investors Asia Pacific Sustainability B GBP Acc	+10.7	-3.5	+2.3	+27.0	+4.2
■ IA Specialist	+10.9	+0.3	-2.6	+17.1	-0.3

All prices in Pence Sterling (GBX) unless otherwise specified. Price total return performance figures are calculated on a bid price to bid price basis (mid to mid for OEICs) with net income (dividends) reinvested. Performance figures are shown in Pound Sterling (GBP).

Contact Details

Address 15 Finsbury Circus,

London, United Kingdom,

EC2M 7EB

Telephone +44 (0) 207 332 6500 (Main

numbers Number)

Website www.stewartinvestors.com

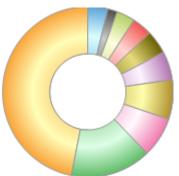
Email info@stewartinvestors.com



Stewart Investors Asia Pacific Sustainability B GBP Acc

Asset Allocation (31 Jul 2024)

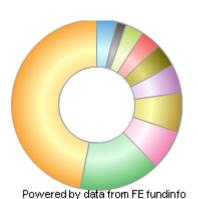
Rank	Asset Classes	%
1	Indian Equities	46.90
2	Taiwanese Equities	15.30
3	South Korean Equities	7.60
4	Chinese Equities	7.50
5	Japanese Equities	5.40
6	New Zealand Equities	4.40
7	Indonesian Equities	3.80
8	Australian Equities	3.50
9	Hong Kong Equities	1.80
10	Others	3.80



Powered by data from FE fundinfo

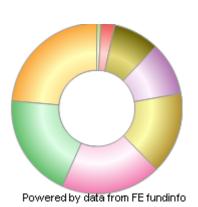
Regional Breakdown (31 Jul 2024)

Rank	Regions	%
1	India	46.90
2	Taiwan	15.30
3	Korea	7.60
4	China	7.50
5	Japan	5.40
6	New Zealand	4.40
7	Indonesia	3.80
8	Australia	3.50
9	Hong Kong	1.80
10	Others	3.80



Sector Breakdown (31 Jul 2024)

Rank	Sectors	%
1	Information Technology	23.60
2	Industrials	19.70
3	Consumer Discretionary	19.00
4	Health Care	15.50
5	Consumer Staples	10.10
6	Financials	8.70
7	Communication Services	2.60
8	Cash and Cash Equivalents	0.80



Top Holdings (31 Jul 2024)

Rank	Largest Holdings	%
1	Mahindra & Mahindra	8.10
2	Tube Investments of India Limited	4.80



Stewart Investors Asia Pacific Sustainability B GBP Acc

Rank	Largest Holdings	%
3	Samsung Electronics Co., Ltd.	4.20
4	CG Power & Industrial Solutions Ltd	3.60
5	Voltronic Power Technology Corp.	3.30
6	Taiwan Semiconductor (TSMC)	3.20
7	Tata Consultancy Serv. Ltd	3.00
8	HDFC Bank	2.80
9	Midea Group	2.70
10	Hoya Corporation	2.70

