Factsheet as at : 24-Aug-2024

### Liontrust Russia C Acc GBP

### What is the Fund's objective?

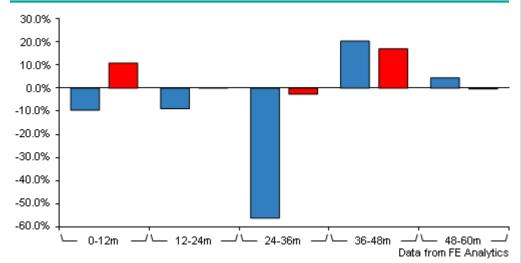
To generate long term (5 years or more) capital growth.

#### **Cumulative Performance**



	3m	6m	1yr	3yrs	5yrs
Liontrust Russia C Acc GBP	-6.6	-10.3	-9.5	-64.0	-54.6
IA Specialist	-0.6	+3.6	+10.9	+8.4	+26.5

#### Discrete Performance



	0-12m	12m-24m	24m-36m	36m-48m	48m-60m
Liontrust Russia C Acc GBP	-9.5	-8.9	-56.3	+20.4	+4.5
IA Specialist	+10.9	+0.3	-2.6	+17.1	-0.3

All prices in Pence Sterling (GBX) unless otherwise specified. Price total return performance figures are calculated on a bid price to bid price basis (mid to mid for OEICs) with net income (dividends) reinvested. Performance figures are shown in Pound Sterling (GBP).

#### **Fund Information**

Sector IA Specialist

Asset Class Equity

Launch Date 31-Dec-2004

**Fund Size** £62.1m / \$81.9m

(23-Aug-2024)

Fund Manager Thomas Smith

# How does FE fundinfo rate this fund?

FE fundinfo Crown

Rating

Risk Score 607

#### **Investment Details**

Initial Chargen/aAnnual Charges0.80%Note to chargesn/a

Minimum Initial Investment £ 250,000

n/a

Minimum

Additional

Investment

Dividend Policy Jan 02 (Final)

#### **Prices**

Unit Type ACC

 Mid
 69.85(GBX)

 Price Date
 23 Aug 2024

Yield 0.26

#### Codes

Citicode GQLE SEDOL B86WB79

ISIN GB00B86WB793

#### **Contact Details**

Address 2 Savoy Court, London,

United Kingdom, WC2R 0EZ

WC2R UEZ

**Telephone** 20 7412 1700 (Main

**numbers** Number)

Website www.liontrust.co.uk

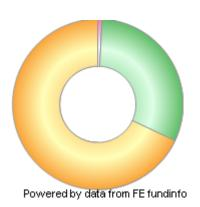
Email LionTA@liontrust.co.uk



## Liontrust Russia C Acc GBP

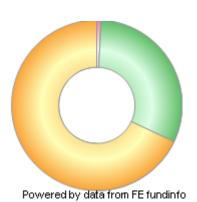
#### Asset Allocation (31 Jul 2024)

Rank	Asset Classes	%
1	Russian Equities	68.01
2	Money Market	31.21
3	Kazakhstani Equities	0.77



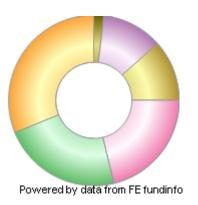
### Regional Breakdown (31 Jul 2024)

Rank	Regions	%
1	Russia	68.01
2	Cash & Cash Equivalents	31.21
3	Kazakhstan	0.77



#### Sector Breakdown (31 Jul 2024)

Rank	Sectors	%
1	Money Market	31.21
2	Energy	22.61
3	Materials	21.21
4	Communications	11.56
5	Financials	11.53
6	Industrials	1.87



#### Top Holdings (31 Jul 2024)

Rank	Largest Holdings	%
1	Yandex N.V.	11.56
2	Sberbank Russia PJSC	6.40



## Liontrust Russia C Acc GBP

Rank	Largest Holdings	%
3	Oil Co. LUKOIL PJSC	5.44
4	NOVATEK JSC	5.24
5	Rosneft Oil Co.	5.20
6	PhosAgro PJSC	4.85
7	Severstal PAO	4.02
8	Moscow Exchange MICEX-RTS PJSC	3.68
9	Novolipetsk Steel	3.46
10	Public Joint-Stock Company Gazprom	3.42

