

Fund Information

Sector	IA Sterling Strategic Bond
Asset Class	Fixed Interest
Launch Date	09-Sep-2002
Fund Size	£825.0m / \$1,088.5m (23-Aug-2024)
Fund Manager	Ed Legget
	David Ennett
	Jack Holmes

How does FE fundinfo rate this fund?



Jan 08, Feb 08, Mar **Dividend Policy** 08, Apr 08, May 08, Jun 08, Jul 08, Aug 08 (Final), Sep 08, Oct 08, Nov 08, Dec 08

Prices

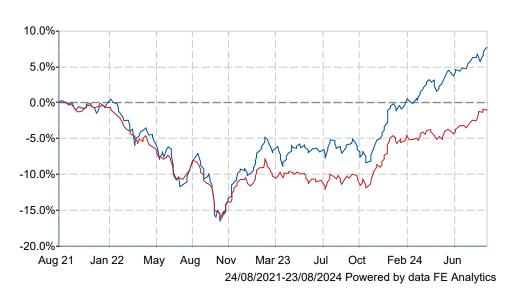
Unit Type	INC
Mid	73.13(GBX)
Price Date	23 Aug 2024
Yield	6.44

Artemis High Income I Inc

What is the Fund's objective?

To provide a combination of a high level of income and capital growth, before fees, over a rolling five year period. The manager defines a high level of income as equal to, or in excess of, the average yield of the funds in the fund's Investment Association sector, the Strategic Bond sector.

Cumulative Performance



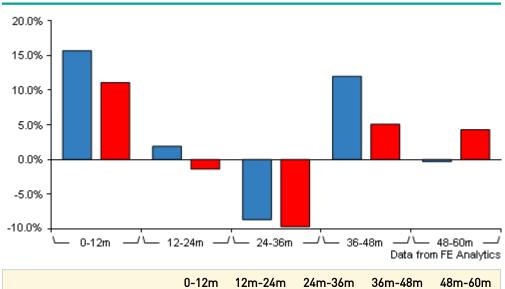
	3m	6m	1yr	3yrs	5yrs
Artemis High Income I Inc	+3.3	+7.3	+15.7	+7.7	+20.3
IA Sterling Strategic Bond	+3.0	+4.4	+11.1	-1.0	+8.5
Rank within sector	32 / 90	3 / 89	3 / 88	9 / 80	11 / 70
Quartile	2	1	1	1	1



Data provided by FE fundinfo. Care has been taken to ensure that the information is correct, but FE fundinfo neither warrants, represents nor guarantees the contents of information, nor does it accept any responsibility for errors, inaccuracies, omissions or any inconsistencies herein. Past performance does not predict future performance. it should not be the main or sole reason for making an investment decision. The value of investments and any income from them can fall as well as rise. www.trustnet.com

Artemis High Income I Inc

Discrete Performance



	0-12m	12m-24m	24m-36m	36m-48m	48m-60m
Artemis High Income I	+15.7	+1.9	-8.7	+12.0	-0.3
IA Sterling Strategic Bond	+11.1	-1.4	-9.7	+5.1	+4.3
Rank within sector	3 / 88	15 / 86	37 / 80	5 / 75	63 / 70
Quartile	1	1	2	1	4

All prices in Pence Sterling (GBX) unless otherwise specified. Price total return performance figures are calculated on a bid price to bid price basis (mid to mid for OEICs) with net income (dividends) reinvested. Performance figures are shown in Pound Sterling (GBP).

Codes

BUH5
B2PLJN7
GB00B2PLJN71

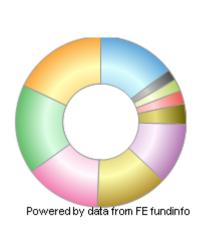
Contact Details

Cassini House 57, St James's Street London, SW1A 1LD
0800 092 2051 (Main Number)
www.artemisfunds.com
salessupport@artemisfunds.com



Asset Allocation (30 Jun 2024)

Rank	Asset Classes	%
1	Global Investment Grade Fixed Interest	17.96
2	US Fixed Interest	16.95
3	US Government Fixed Interest	14.37
4	UK Fixed Interest	13.68
5	UK Equities	11.55
6	German Fixed Interest	3.92
7	UK Gilts	2.48
8	German Equities	2.31
9	Luxembourg Fixed Interest	2.11
1	0 Others	14.67



Regional Breakdown (30 Jun 2024)

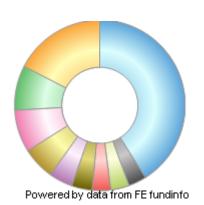
Rank	Regions	%
1	UK	35.88
2	USA	32.77
3	Germany	6.23
4	France	5.82
5	Luxembourg	3.42
6	Netherlands	3.06
7	Jersey	2.51
8	Italy	2.00
9	Australia	1.92
10	Others	6.39

Sector Breakdown (30 Jun 2024)

Rank	Sectors	%
1	Government Bonds	17.43
2	Banks	8.50
3	Travel	7.99
4	Financial Services	6.22
5	Retailers - General	4.49
6	Chemicals	3.93
7	Industrials	3.50
8	Real Estate	3.48
9	Household Goods	3.44
10	Others	41.02



Powered by data from FE fundinfo



Top Holdings (30 Jun 2024)

Rank	Largest Holdings	%
1	TSY INFL IX N/B 0.25% 07/15/2029	8.35



Data provided by FE fundinfo. Care has been taken to ensure that the information is correct, but FE fundinfo neither warrants, represents nor guarantees the contents of information, nor does it accept any responsibility for errors, inaccuracies, omissions or any inconsistencies herein. Past performance does not predict future performance. it should not be the main or sole reason for making an investment decision. The value of investments and any income from them can fall as well as rise. **www.trustnet.com**

Artemis High Income I Inc

Rank	Largest Holdings	%
2	UNITED STATES OF AMERICA BOND FIXED 0.75% 15/FEB/2045 USD 100	6.01
3	UNITED KINGDOM I/L GILT 0.25% 03/22/2052	2.03
4	3I GROUP PLC	1.80
5	TOTALENERGIES SE	1.57
6	BARCLAYS PLC COMMON STOCK GBP 25	1.43
7	VISTRY GROUP PLC	1.23
8	NATWEST GROUP PLC COMMON STOCK GBP 107.69	1.19
9	TELEREAL SECURITISATION 5.634% 12/10/2031	1.18
10	CPI PROPERTY GROUP SA 1.75% 01/14/2030	1.12

