

Factsheet as at : 24-Aug-2024

Fund Information

	Sector	IA Japan
	Asset Class	Equity
	Launch Date	26-Oct-2015
-	Fund Size	£48.2m / \$63.6m (23-Aug-2024)
	Fund Manager	Martin Lau
		Sophia Li

How does FE fundinfo rate this fund?



Morningstar Analyst Rating



Investment Details

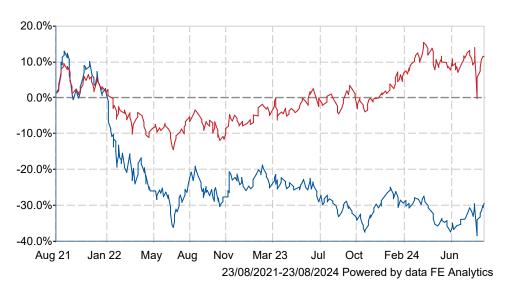
Initial Charge	n/a
Annual Charges	0.75%
Note to charges	n/a
Minimum Initial Investment	£ 1,000
Minimum Additional Investment	£ 500
Dividend Policy	Jan 31, Jul 31 (Final)
Prices	
Unit Type	ACC
Unit Type Mid	ACC 204.57(GBX)
Mid	204.57(GBX)
Mid Price Date	204.57(GBX) 23 Aug 2024
Mid Price Date Yield	204.57(GBX) 23 Aug 2024
Mid Price Date Yield Codes	204.57(GBX) 23 Aug 2024 0.26

FSSA Japan Focus B Acc GBP

What is the Fund's objective?

The Fund aims to achieve capital growth over the medium to long term (at least three years). The Fund invests at least 80% in shares of large and mid-sized companies based in or where the majority of their activities take place in Japan. These companies generally have a total stock market value of at least US\$1 billion. The Fund may invest up to 10% in other funds. The Fund may use derivatives to reduce risk or to manage the Fund more efficiently.

Cumulative Performance



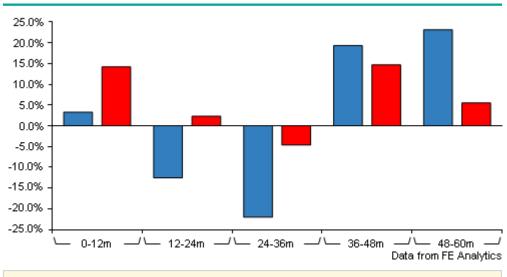
	3m	6m	1yr	3yrs	5yrs
FSSA Japan Focus B Acc GBP	+9.5	+0.3	+3.3	-29.4	+3.6
IA Japan	+2.5	+1.7	+14.2	+11.5	+34.9
Rank within sector	2/103	77 / 102	95 / 102	94 / 97	85 / 92
Quartile	1	4	4	4	4



Data provided by FE fundinfo. Care has been taken to ensure that the information is correct, but FE fundinfo neither warrants, represents nor guarantees the contents of information, nor does it accept any responsibility for errors, inaccuracies, omissions or any inconsistencies herein. Past performance does not predict future performance. it should not be the main or sole reason for making an investment decision. The value of investments and any income from them can fall as well as rise. www.trustnet.com

FSSA Japan Focus B Acc GBP

Discrete Performance



	0-12m	12m-24m	24m-36m	36m-48m	48m-60m
FSSA Japan Focus B A GBP	cc +3.3	-12.5	-22.0	+19.3	+23.1
IA Japan	+14.2	+2.3	-4.6	+14.7	+5.5
Rank within sector	95 / 102	96 / 101	94 / 97	15/94	4 / 92
Quartile	4	4	4	1	1

All prices in Pence Sterling (GBX) unless otherwise specified. Price total return performance figures are calculated on a bid price to bid price basis (mid to mid for OEICs) with net income (dividends) reinvested. Performance figures are shown in Pound Sterling (GBP).

Contact Details

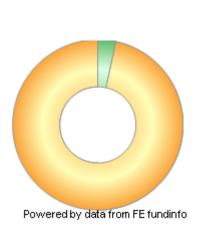
Address	Finsbury Circus House, 15, Finsbury Circus, London, EC2 7EB
Telephone numbers	44 (0)20 7332 6500 (Main Number)
Website	www.firststateinvestments.com/ uk
Email	infoUK@firstsentier.com



FSSA Japan Focus B Acc GBP

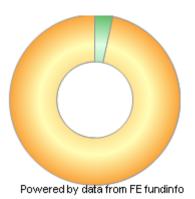
Asset Allocation (31 Jul 2024)

Rank	Asset Classes	%
1	Japanese Equities	96.60
2	Money Market	3.40



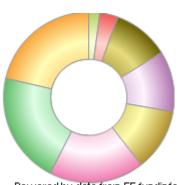
Regional Breakdown (31 Jul 2024)

Rank		Regions	%
📕 1 J	apan		96.60
2 C	ash		3.40



Sector Breakdown (31 Jul 2024)

Rank	Sectors	%
1	Industrials	21.40
2	Financials	21.10
3	Information Technology	18.00
4	Consumer Staples	11.80
5	Consumer Discretionary	11.50
6	Materials	10.70
7	Cash	3.40
8	Health Care	2.10



Powered by data from FE fundinfo

Top Holdings (31 Jul 2024)

Rank	Largest Holdings	%
1	BayCurrent Consulting, Inc.	8.07
2	SMS Co., Ltd.	7.70



Data provided by FE fundinfo. Care has been taken to ensure that the information is correct, but FE fundinfo neither warrants, represents nor guarantees the contents of information, nor does it accept any responsibility for errors, inaccuracies, omissions or any inconsistencies herein. Past performance does not predict future performance. it should not be the main or sole reason for making an investment decision. The value of investments and any income from them can fall as well as rise. www.trustnet.com

FSSA Japan Focus B Acc GBP

Rank	Largest Holdings	%
3	GMO Payment Gateway, Inc.	7.52
4	RAKUS Co., Ltd.	7.01
5	Nissan Chemical Corporation	4.71
6	Ajinomoto Co., Inc.	4.55
7	T&D Holdings, Inc.	4.35
8	Shoei Co. Ltd. (7839)	3.54
9	Kotobuki Spirits Co., Ltd.	3.52
10	MS&AD Insurance Group Holdings, Inc.	3.39

