

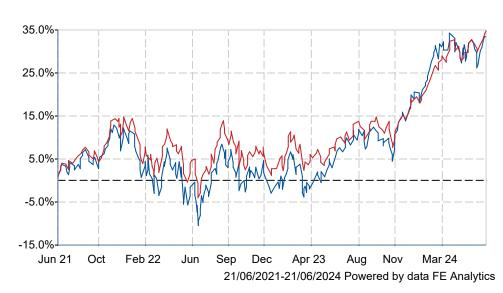
Factsheet as at: 22-Jun-2024

Liontrust GF US Equity Z Acc GBP

What is the Fund's objective?

The Fund aims to produce capital growth over the long term through investment in a diversified portfolio of primarily US equities.

Cumulative Performance



	3m	6m	1yr	3yrs	5yrs
Liontrust GF US Equity Z Acc GBP	-0.6	+10.7	+25.4	+33.3	+88.3
IA North America	+2.3	+12.8	+23.2	+34.6	+79.3
Rank within sector	203 / 252	163 / 252	122 / 249	136 / 226	91 / 201
Quartile	4	3	2	3	2

Fund Information

Sector IA North America

Asset Class Equity

Launch Date 26-Jun-2014

Fund Size £4.3m / \$5.4m

(20-Jun-2024)

Fund Manager Kevin Kruczynski

Mark Hawtin

How does FE fundinfo rate this fund?

FE fundinfo Crown

Rating

AFI

NO

Risk Score

126

Investment Details

Initial Charge n/a 0.75% **Annual Charges**

Note to charges n/a

Minimum Initial £ 100,000

Investment

£ 5,000 Minimum

Additional

Investment

Dec 31 (Final) **Dividend Policy**

Prices

Unit Type ACC

3.92(GBP) Mid

Price Date 20 Jun 2024

Yield n/a

Codes

Citicode KL7S

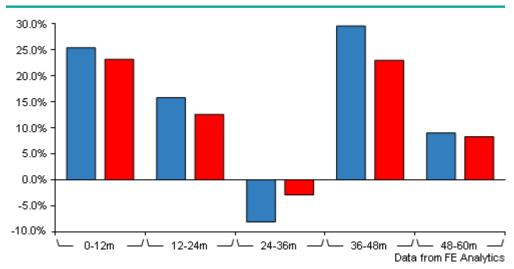
SEDOL BNGWY08

ISIN IE00BNGWY083



Liontrust GF US Equity Z Acc GBP

Discrete Performance



	0-12m	12m-24m	24m-36m	36m-48m	48m-60m
Liontrust GF US Equity Z Acc GBP	+25.4	+15.8	-8.1	+29.6	+9.0
IA North America	+23.2	+12.6	-2.9	+23.0	+8.3
Rank within sector	122 / 249	56 / 243	172 / 226	31 / 217	107 / 201
Quartile	2	1	4	1	3

All prices in Pence Sterling (GBX) unless otherwise specified. Price total return performance figures are calculated on a bid price to bid price basis (mid to mid for OEICs) with net income (dividends) reinvested. Performance figures are shown in Pound Sterling (GBP).

Contact Details

numbers

Address 2 Savoy Court, London, United

Kingdom, WC2R 0EZ

Telephone 20 7412 1700 (Main Number)

Website www.liontrust.co.uk

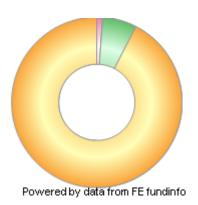
Email LiontrustGlobalFunds@bnymellon.c



Liontrust GF US Equity Z Acc GBP

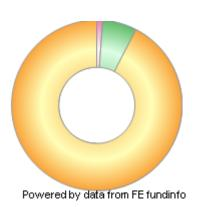
Asset Allocation (31 May 2024)

Rank	Asset Classes	%
1	US Equities	92.42
2	Money Market	6.46
3	UK Equities	1.12



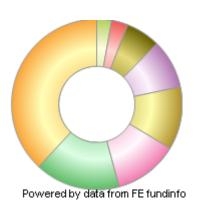
Regional Breakdown (31 May 2024)

Rank	Regions	%
1	USA	92.42
2	Cash & Cash Equivalents	6.46
3	UK	1.12



Sector Breakdown (31 May 2024)

Rank	Sectors	%
1	Information Technology	38.13
2	Health Care	16.10
3	Communications	12.20
4	Financials	11.93
5	Consumer Discretionary	9.33
6	Money Market	6.46
7	Industrials	3.09
8	Consumer Staples	2.77



Top Holdings (31 May 2024)

Rank	Largest Holdings	%
1	Microsoft Corporation	7.27
2	NVIDIA Corporation	6.33



Liontrust GF US Equity Z Acc GBP

Rank	Largest Holdings	%
3	Alphabet Inc.	5.76
4	Amazon.com, Inc.	3.96
5	Netflix, Inc.	3.40
6	Intuit Inc.	3.22
7	ICON plc	3.16
8	Intuitive Surgical, Inc.	3.16
9	Elevance Health, Inc.	3.13
10	Cboe Global Markets, Inc.	3.05

