

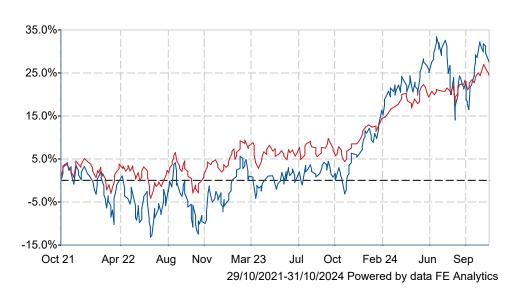
Factsheet as at: 01-Nov-2024

Liontrust Global Dividend C Acc GBP

What is the Fund's objective?

The Fund aims to generate income with the potential for long term (5 years or more) capital growth.

Cumulative Performance



	3m	6m	1yr	3yrs	5yrs
Liontrust Global Dividend C Acc GBP	+6.5	+4.9	+32.4	+28.5	+78.6
IA Global Equity Income	+2.1	+5.4	+19.5	+24.9	+50.7
Rank within sector	1 / 53	34 / 53	1 / 53	20 / 49	3 / 45
Quartile	1	3	1	2	1

Fund Information

Sector IA Global Equity

Income

Asset Class Equity

Launch Date 20-Dec-2012

Fund Size £387.5m / \$502.7m

(31-Oct-2024)

Fund Manager Storm Uru

Clare Pleydell-Bouverie

James O'Connor

How does FE fundinfo rate this fund?

FE fundinfo Crown

Rating

Risk Score

154

Investment Details

Initial Charge n/a
Annual Charges 0.75%

Note to charges Initial Charges: ;

Minimum Initial Investment

n/a

£ 250,000

Minimum Additional Investment

Dividend Policy

Jan 01, Apr 01, Jul 01, Oct 01 (Final)

Prices

Unit Type ACC

 Mid
 336.44[GBX]

 Price Date
 31 Oct 2024

Yield 2.45

Codes

Citicode 134Y

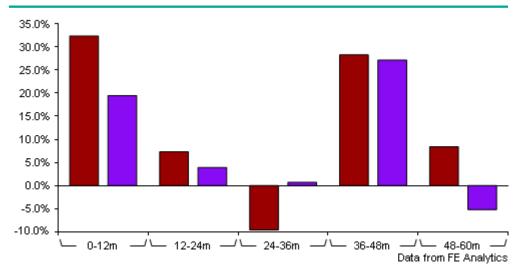
SEDOL B9225P6

ISIN GB00B9225P64



Liontrust Global Dividend C Acc GBP

Discrete Performance



	0-12m	12m-24m	24m-36m	36m-48m	48m-60m
Liontrust Global Dividend C Acc GBP	+32.4	+7.3	-9.6	+28.3	+8.4
IA Global Equity Income	+19.5	+3.9	+0.7	+27.2	-5.2
Rank within sector	1 / 53	12 / 50	47 / 49	21 / 46	4 / 45
Quartile	1	1	4	2	1

All prices in Pence Sterling (GBX) unless otherwise specified. Price total return performance figures are calculated on a bid price to bid price basis (mid to mid for OEICs) with net income (dividends) reinvested. Performance figures are shown in Pound Sterling (GBP).

Contact Details

Email

Address 2 Savoy Court, London,

United Kingdom,

WC2R 0EZ

Telephone 20 7412 1700 (Main

numbers Number)

Website www.liontrust.co.uk

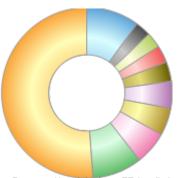
LionTA@liontrust.co.uk



Liontrust Global Dividend C Acc GBP

Asset Allocation (30 Sep 2024)

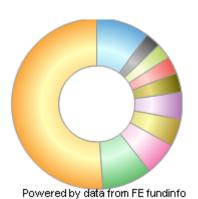
Rank	Asset Classes	%
1	US Equities	51.12
2	Chinese Equities	9.44
3	French Equities	6.29
4	UK Equities	5.17
5	Australian Equities	5.12
6	North American Equities	3.72
7	Taiwanese Equities	3.34
8	Irish Equities	2.94
9	Swedish Equities	2.85
10) Others	10.01



Powered by data from FE fundinfo

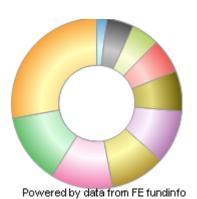
Regional Breakdown (30 Sep 2024)

Rank		Regions	%
1	USA		51.12
2	China		9.44
3	France		6.29
4	UK		5.17
5	Australia		5.12
6	Bermuda		3.72
7	Taiwan		3.34
8	Ireland		2.94
9	Sweden		2.85
10	Others		10.01



Sector Breakdown (30 Sep 2024)

Rank	Sectors	%
1	Information Technology	27.83
2	Industrials	13.39
3	Consumer Discretionary	11.83
4	Health Care	10.36
5	Financials	10.13
6	Utilities	7.65
7	Consumer Staples	6.49
8	Communications	5.29
9	Materials	5.12
10	Others	1.91



Top Holdings (30 Sep 2024)

Rank	Largest Holdings	%
1	Broadcom Inc.	4.07
2	Constellation Energy Corporation	3.92



Liontrust Global Dividend C Acc GBP

Rank	Largest Holdings	%
3	Apple Inc.	3.87
4	Brookfield Renewable Partners L.P.	3.72
5	L'Oreal S.A.	3.39
6	Taiwan Semiconductor Manufacturing Company Limited	3.34
7	Amphenol Corporation	3.20
8	Alibaba Group Holding Limited	2.94
9	Eaton Corporation plc	2.94
10	BHP Group Limited	2.93

