

Pru FRIA Invesco Managed Growth Pn

Fund objective

Objective: The investment strategy of the fund is to purchase units in the Invesco Managed Growth Fund (UK) - the underlying fund. Underlying Fund Objective: The fund aims to achieve long-term (5 years plus) capital growth. The fund invests at least 80% of its assets in collective investment schemes (including funds managed by the Invesco Group) which invest in a broad range of assets including shares or other equity related securities and corporate and government debt securities (including investment grade, non-investment grade and unrated)

The Fund may use derivatives (complex instruments) to manage the Fund more efficiently, with the aim of reducing risk, reducing costs and/or generating additional capital or income. The Fund invests in collective investment schemes (including funds managed by the Invesco group) which may use derivatives with the aim of reducing risk, reducing costs or for investment purposes to manage the fund more efficiently.

Detailed fund information

Unit name Pru FRIA Invesco Managed Growth Pn

FE fundinfo Crown Rating

Sector Flexible Investment

Domicile United Kingdom

Fund currency GBX

Unit currency GBX

Launch date 01-Feb-2001

Fund size (as at 25-Oct-2024) £7.1m

Primary asset class Mixed Asset

Price and charges

Inc / Acc

Website

Bid price (as at 25-Oct-2024) GBX 599.90

Offer (as at 25-Oct-2024) GBX 631.50

Income

www.pru.co.uk

price
Initial charge n/a
Annual charge 1.23%
Codes

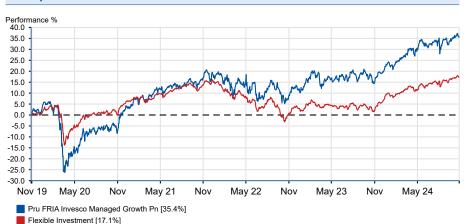
 Citicode
 G3Z1

 ISIN
 GB00B01JJ081

Management information

Fund manager David Aujla Start date 16-Apr-2024 Fund manager Georgina Taylor Start date 16-Apr-2024 **Fund manager** Invesco Investment Solutions Team Start date 16-Apr-2024 **Address** 10 Fenchurch Avenue, London

Past performance overview fund vs. sector



30/10/2019 - 25/10/2024 Powered by data from FE fundinfo

Cumulative performance (%)

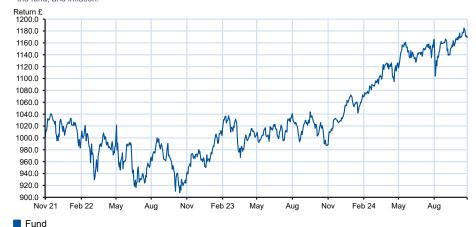
	YTD	3m	6m	1y	3ys	5ys
Pru FRIA Invesco Managed Growth Pn	+9.0	+1.4	+3.7	+18.3	+16.8	+35.4
Flexible Investment	+6.4	+2.0	+4.9	+15.0	+3.2	+17.0

Discrete performance (%)

•	. ,					
	YTD	2023	2022	2021	2020	2019
Pru FRIA Invesco Managed Growth Pn	+9.0	+11.1	-5.8	+14.1	-0.6	+14.4
Flexible Investment	+6.4	+7.9	-11.5	+7.8	+4.6	+14.2

Growth of £1000 over 3 years

Total return performance of the fund rebased to 1000. Your actual return would be reduced by the cost of buying and selling the fund, and inflation.



29/10/2021 - 25/10/2024 Powered by data from FE fundinfo

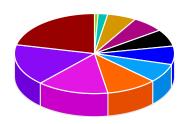
All prices in Pence Sterling (GBX) unless otherwise specified. Price performance figures are calculated on a bid price to bid price basis with net income (dividends) reinvested. Performance figures are shown in Sterling.

Source: FE fundinfo You should not use past performance as a suggestion of future performance. It should not be the main or sole reason for making an investment decision. The value of investments and any income from them can fall as well as rise. You may not get back the amount you invested. Tax concessions are not guaranteed their value will depend on individual circumstances and may change in the future. Fund performance data is based on a (bid to bid) basis and doesn't take into account fees and expenses which are specific to individual plans. Details are available on request.

Pru FRIA Invesco Managed Growth Pn

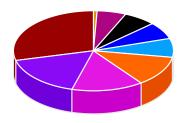
Asset allocation

AUUUL	unooution		
Key	Rank	Asset class	% of Fund (31.07.2024)
A	1	UK Equities	21.5
В	2	Others	16.8
C	3	European Equities	14.5
D 📕	4	Invesco Global Smaller Companies Fund (UK)	10.3
E	5	Japanese Equities	7.6
F	6	Invesco High Yield Fund (UK)	7.5
G \blacksquare	7	Global Emerging Market Equities	6.9
H	8	US Equities	6.6
1	9	Invesco Asian Fund (UK)	5.9
J	10	Invesco Global Bond Fund (UK)	1.9
K	11	Cash	0.7



Regional breakdown

Key	Rank	Region	% of Fund (31.07.2024)
A 	1	Invesco UK Smaller Companies Equity Fund (UK)	28.9
В	2	Invesco S&P 500 UCITS ETF	16.8
C	3	Invesco European Equity Income Fund (UK)	14.5
D 📕	4	Invesco Global Smaller Companies Fund (UK)	12.2
E	5	Invesco Responsible Japanese Equity Value Discovery Fund (UK)	7.6
F =	6	Invesco Global Emerging Markets Fund (UK)	6.9
G	7	Invesco US Value Equity Fund	6.6
H 🔳	8	Invesco Asian Fund (UK)	5.9
1 🔳	9	Cash	0.7



Sector breakdown

No Breakdown Data available

т.	-	ten	hal	lai:	-	~~
- 10		ш	ш	ш	ш	us

Rank	Holding	% of Fund (30.09.2024)	% of Fund (30.08.2024)
1(1)	INVESCO MARKETS PL S&P 500 UCITS ETF	13.7	13.8
2(2)	INVESCO GBL SM CO UK AC	10.0	10.0
3(3)	INVESCO EUR EQ UK AC	9.8	9.9
4(4)	INVESCO IP UK ENHANC IND ACC	8.4	8.7
5(6)	INVESCO HIGH YLD FD UK Z AC	7.5	7.6
6(5)	INVESCO UK OPP FD (UK) ACC	7.5	7.7
7(8)	INVESCO ASN UK AC	6.3	5.9
8(7)	INVESCO MANAGEMENT JAPANESE EQ ADVAN Z	6.1	6.2
9(10)	INVESCO EUR EQ INC UK Z AC	5.0	5.0
10(9)	INVESCO UK SM CO EQ UK AC	4.9	5.1

