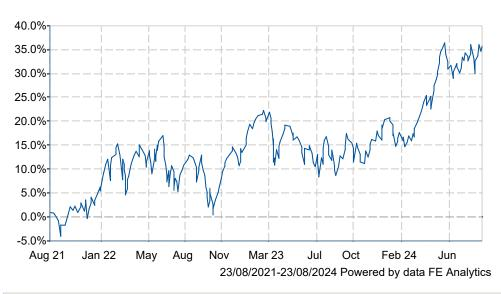


Factsheet as at : 24-Aug-2024

Vanguard FTSE UK Equity Income Index Acc GBP

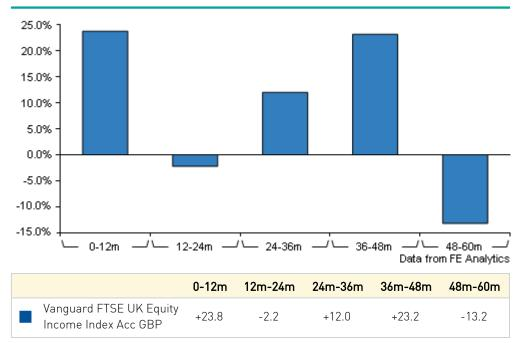
What is the Fund's objective?

The Fund seeks to track the performance of the FTSE U.K. Equity Income Index. **Cumulative Performance**



	3m	6m	1yr	3yrs	5yrs
Vanguard FTSE UK Equity Income Index Acc GBP	+1.3	+16.2	+23.8	+35.7	+45.1

Discrete Performance



All prices in Pence Sterling (GBX) unless otherwise specified. Price total return performance figures are calculated on a bid price to bid price basis (mid to mid for OEICs) with net income (dividends) reinvested. Performance figures are shown in Pound Sterling (GBP).

Fund Information

Benchmark	n/a
Asset Class	Equity
Launch Date	23-Jun-2009
Fund Size	£1,297.2m / \$1,711.5m (23-Aug-2024)

How does FE fundinfo rate this fund?

Risk Score

122

Investment Details

Initial Charge	0.00%			
Annual Charge	s 0.14%			
Note to charge	s Initial Charges: max.;			
Minimum Initia Investment	L £ 1,000,000			
Minimum Additional Investment	n/a			
Dividend Policy	May 01, Nov 01 (Final)			
Prices				
Unit Type	ACC			
Mid	363.85(GBP)			
Price Date	23 Aug 2024			
Yield	4.90			
Codes				
Citicode	FPC7			
SEDOL	B59G4H8			
ISIN	GB00B59G4H82			
Contact Details				
Address	The Walbrook Building, 25 Walbrook, London, EC4N 8AF			
Telephone numbers	0800 917 5508 (Main Number)			

Website www.vanguard.co.uk/ professional/ Email enquiries@vanguard.co.uk

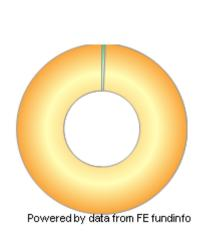


Data provided by FE fundinfo. Care has been taken to ensure that the information is correct, but FE fundinfo neither warrants, represents nor guarantees the contents of information, nor does it accept any responsibility for errors, inaccuracies, omissions or any inconsistencies herein. Past performance does not predict future performance. it should not be the main or sole reason for making an investment decision. The value of investments and any income from them can fall as well as rise. www.trustnet.com

Vanguard FTSE UK Equity Income Index Acc GBP

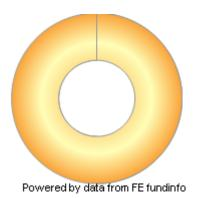
הששבו הנוטנפנוטוו נט ו שעו בטבאן

Asset Classes	%
UK Equities	99.26
Money Market	0.74
	Asset Classes UK Equities Money Market



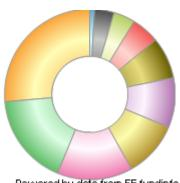
Regional Breakdown (31 Jul 2024)

Rank	Regions	%
1	UK	100.00



Sector Breakdown (31 Jul 2024)

Rank	Sectors	%
1	Financials	26.43
2	Consumer Staples	17.44
3	Basic Materials	14.27
4	Utilities	10.60
5	Energy	9.44
6	Consumer Discretionary	7.89
7	Industrials	5.25
8	Telecommunications	4.06
9	Health Care	3.71
10	Others	0.91



Powered by data from FE fundinfo

Top Holdings (31 Jul 2024)

Rank	Largest Holdings	%
1	Unilever	5.19
2	National Grid plc	5.08



Data provided by FE fundinfo. Care has been taken to ensure that the information is correct, but FE fundinfo neither warrants, represents nor guarantees the contents of information, nor does it accept any responsibility for errors, inaccuracies, omissions or any inconsistencies herein. Past performance does not predict future performance. it should not be the main or sole reason for making an investment decision. The value of investments and any income from them can fall as well as rise. www.trustnet.com

Vanguard FTSE UK Equity Income Index Acc GBP

3	British American Tobacco plc	5.00
4	Shell plc	4.73
5	Glencore plc	4.53
6	HSBC Holdings plc	4.34
7	Lloyds Banking Group plc	4.27
8	Rio Tinto plc	4.16
9	Anglo American plc	4.15
10	BP plc	4.10

