

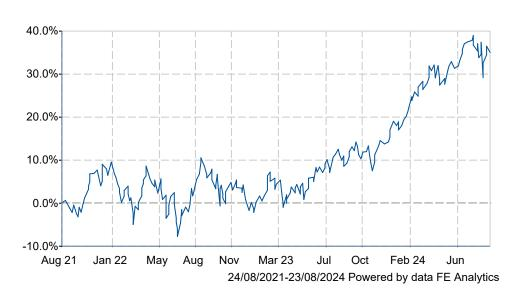
Factsheet as at : 25-Aug-2024

HSBC American Index C Acc

What is the Fund's objective?

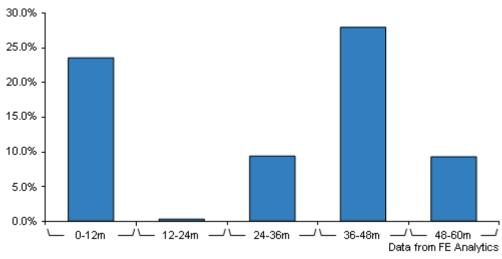
The Fund aims to provide growth over the long term, which is a period of 5 years or more, by tracking the performance of the S&P 500 Index (the "Index").

Cumulative Performance



		3m	6m	1yr	3yrs	5yrs
HSE Acc	BC American Index C	+2.1	+6.3	+23.6	+35.6	+89.8

Discrete Performance



	0-12m	12m-24m	24m-36m	36m-48m	48m-60m
HSBC American Index C Acc	+23.6	+0.3	+9.4	+28.0	+9.3

All prices in Pence Sterling (GBX) unless otherwise specified. Price total return performance figures are calculated on a bid price to bid price basis (mid to mid for OEICs) with net income (dividends) reinvested. Performance figures are shown in Pound Sterling (GBP).

Fund Information

Benchmark n/a
Asset Class Equity

Launch Date 31-Oct-1988

Fund Size £14,969.5m /

\$19,750.8m (23-Aug-2024)

How does FE fundinfo rate this fund?

FE fundinfo Passive Rating W W W P

Risk Score

111

Other ratings

Morningstar Analyst Rating



Investment Details

Initial Charge 0.00% Annual Charges 0.04%

Note to charges Initial Charges: max.;

Minimum Initial £ 1,000,000

Investment

£ 1,000

Minimum Additional Investment

Dividend Policy May 16 (Final)

Prices

Unit Type ACC

 Mid
 1207.00(GBX)

 Price Date
 23 Aug 2024

Yield 1.12

Codes

Citicode G19C

SEDOL B80QG61

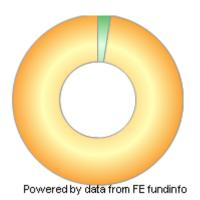
ISIN GB00B80QG615



HSBC American Index C Acc

Asset Allocation (30 Jun 2024)

Rank	Asset Classes	%
1	United States Equities	97.58
2	Cash & Others	2.42



Contact Details

Address 8 Canada Square, Canary Wharf,

London, E14 5HQ

Telephone 080 0358 3011 (Main Number)

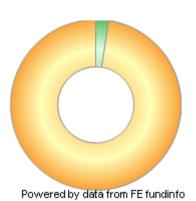
numbers

Website

www.assetmanagement.hsbc.co.uk

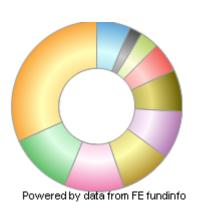
Regional Breakdown (30 Jun 2024)

Rank		Regions	%
1	United States		97.58
2	Cash & Others		2.42



Sector Breakdown (30 Jun 2024)

Ran	k	Sectors	%
	1	Information Technology	31.67
	2	Financials	12.12
	3	Health Care	11.41
4	4	Consumer Discretionary	9.71
	5	Communication Services	9.12
	5	Industrials	7.96
	7	Consumer Staples	5.63
8	3	Energy	3.56
	9	Cash & Others	2.42
	10	Others	6.40



Top Holdings (30 Jun 2024)

Rank	Largest Holdings	%
1	Microsoft Corp	7.07
2	NVIDIA Corp	6.47



HSBC American Index C Acc

Rank	Largest Holdings	%
IValik	Largest riotulitys	70
3	Apple Inc	6.46
4	Alphabet Inc	4.18
5	Amazon.com Inc	3.77
6	Meta Platforms Inc	2.35
7	Berkshire Hathaway Inc	1.57
8	Eli Lilly & Co	1.54
9	Broadcom Inc	1.49
10	JPMorgan Chase & Co	1.24

