

#### Factsheet as at: 24-Aug-2024

## Allianz UK Listed Equity Income C Inc

### What is the Fund's objective?

The Fund aims to generate a total return (income and capital growth) net of fees greater than that of the FTSE All-Share Index (net of fees) over a rolling 5 year period. The Fund also has a secondary objective to deliver an annual income yield greater than the FTSE All-Share Index. It does this by investing in securities listed on the London Stock Exchange, although it may invest internationally and in all economic sectors. Please see the Key Investor Information Document for objectives and investment policy.

### **Cumulative Performance**



	3m	6m	1yr	3yrs	5yrs
Allianz UK Listed Equity Income C Inc	+1.4	+15.0	+19.4	+21.5	+57.1
IA UK Equity Income	+1.6	+12.7	+20.1	+19.2	+37.1
Rank within sector	39 / 75	13 / 75	47 / 75	34 / 74	2 / 72
Quartile	3	1	3	2	1

### **Fund Information**

Sector IA UK Equity Income

Asset Class Equity

Launch Date 20-Jun-2002

**Fund Size** £283.2m / \$373.7m

(30-Jul-2024)

Fund Manager Simon Gergel


Richard Knight
Andrew Koch

# How does FE fundinfo rate this fund?

FE fundinfo Crown

Rating

Risk Score



122

#### **Investment Details**

Initial Charge 0.00% Annual Charges 0.60%

Note to charges n/a

Minimum Initial £ 500 Investment

Minimum

n n/a

Additional Investment

Dividend Policy Mar 01, Sep 01

(Final)

#### **Prices**

Unit Type INC

 Mid
 129.13(GBX)

 Price Date
 23 Aug 2024

Yield 4.78

### Codes

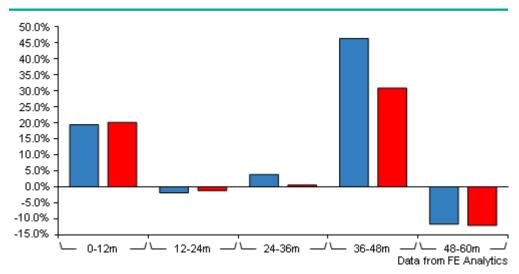
Citicode KA6E

SEDOL B82ZGC2

ISIN GB00B82ZGC20

## Allianz UK Listed Equity Income C Inc

### Discrete Performance



	0-12m	12m-24m	24m-36m	36m-48m	48m-60m
Allianz UK Listed Equity Income C Inc	+19.4	-1.9	+3.8	+46.4	-11.7
IA UK Equity Income	+20.1	-1.2	+0.5	+30.9	-12.1
Rank within sector	47 / 75	47 / 75	21 / 74	5 / 72	32 / 72
Quartile	3	3	2	1	2

All prices in Pence Sterling (GBX) unless otherwise specified. Price total return performance figures are calculated on a bid price to bid price basis (mid to mid for OEICs) with net income (dividends) reinvested. Performance figures are shown in Pound Sterling (GBP).

### **Contact Details**

Address 199 Bishopsgate, London, EC2M

3TY

**Telephone** +44 (0)20 3246 7000 (Main

**numbers** Number)

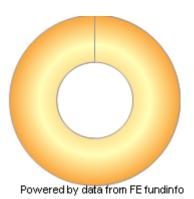
Website www.allianzglobalinvestors.co.uk



# Allianz UK Listed Equity Income C Inc

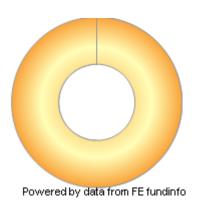
### Asset Allocation (31 Jul 2024)

Rank	Asset Classes	%
1	UK Equities	100.00



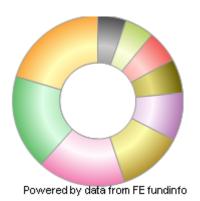
### Regional Breakdown (31 Jul 2024)

Rank	Regions	%
1	UK	100.00



### Sector Breakdown (31 Jul 2024)

Rank	Sectors	%
1	Financials	20.40
2	Industrials	18.00
3	Consumer Discretionary	16.70
4	Consumer Staples	12.30
5	Energy	9.10
6	Basic Materials	6.50
7	Utilities	6.10
8	Health Care	5.50
9	Real Estate	5.40



### Top Holdings (31 Jul 2024)

Rank	Largest Holdings	%
1	BRITISH AMERICAN TOBACCO PLC	4.27



# Allianz UK Listed Equity Income C Inc

Rank	Largest Holdings	%
2	GSK PLC	4.04
3	SHELL PLC	3.85
4	IG GROUP HOLDINGS PLC	3.15
5	INCHCAPE PLC	2.84
6	TATE & LYLE PLC	2.84
7	LLOYDS BANKING GROUP PLC	2.69
8	BARCLAYS PLC	2.67
9	WPP PLC	2.65
10	SSE PLC	2.55

